Commercial species of San Diego



# Get to know San Diego's catch

San Diego appreciates seafood, but surprisingly little of what is available is truly local, that is caught by San Diego's own fishermen off our coast. These pages were compiled as part of a project to raise awareness of the local seafood industry and its unique products. Included are those species profiled during our September 7th, 2013 dockside seafood tasting event.

Why local seafood? Sustainability. California has some of the strictest regulations on catches, habitat protection, food safety and workers' rights in the world. So, eating local supports the supply of safe, healthy, environmentally-friendly food; it boosts the local economy; and it strengthens our connections with our coastal environment which heightens our sense of environmental responsibility and maintains San Diego's cultural heritage.





Do you see errors, omissions, outdated information or have suggestions? Please contact Theresa S. Talley, tstalley@ucsd.edu. This is a work in progress and we appreciate your help.

# San Diego Commercial Seafood Profiles

Contained here are fact sheets summarizing information on the biology, fishery, nutrition and culinary uses of each species landed or farmed in San Diego.

Included are a subset of San Diego's species that were profiled during the San Diego Dockside Seafood Tasting & Study held at the docks of San Diego Bay on September 7th, 2013.



Contents		and the second second second
California halibut	1	
Kellet's whelk	5	and the second s
Mediterranean mussel	9	
Pacific oyster	13	
Pacific rock crabs	17	
Pacific sardine	21	
red ogo seaweed	25	app
red sea urchin	29	
sablefish (black cod)	33	S. Maldel
white seabass	37	
yellowfin tuna	41	

#### we hope to...

create a set of fact sheets for every one of the species fished or farmed in coastal San Diego County.

#### This is a work in progress

If you see errors, omissions or have suggestions for improvement, please let us know email: tstalley@ucsd.edu

#### Website coming soon.

We will get these posted on a website for use as reference. They will likely be available at: http://ca-sgep.ucsd.edu/ biographies/theresa-sinicropetalley

#### Acknowledgments

We thank Alisha Utter, Kami Shabaz and Jeff Troyano for their help in compiling the information for these sheets. We are also grateful to all of our partners, volunteers, and the participants who made the Sept. 7th Dockside Seafood Tasting and Study possible.





# San Diego seafood profiles

BIOLOGY

#### Taxonomic description

• Belongs to the family Paralichthyidae with other flounders & sanddabs [2,3]

aralichthys californicus

- Small head with large mouth full of teeth
- Both eyes are on one side of the body so that the fish can lay flat on the seafloor with eyes facing up.
- Eyed side of the body is usually grayish or greenish-brown, and mottled with lighter and darker spots to camouflage with the cobbles, sand or mud of the substrate. The blind, "underside" side is white to cream [3,4].
- Can reach lengths of 150 cm (60 ") [2]

#### Distribution

- From Magdalena Bay, Baja California, Mexico to Washington state, with a separate population in the upper Gulf of California [3]
- Most occur south of San Francisco [4]

#### Life history

• Major spawning areas are unknown [4].

- Spawning season extends from February to July with most spawning in May [4].
- Adults come up from relatively deep offshore water to spawn inshore at depths of 5-18 m (16-60 feet) [4]
- Eggs are deposited on the substrate surface and fertilization is external [4]
- · Larvae and post-larvae are pelagic for serveral months before the post-larvae settle on the bottom, likely in bays and estuaries [4].
- Juvenile halibut emigrate to deeper water after 1 year and/or at 20 cm in length [1,4].
- Maturity is reached after 2-3 years for males and 3 - 5 years for females; both may live 30 years [3,4]

#### Habitat

- Both adults and juveniles are demersal (live on the sea floor), mostly on sandy sediments.
- Uses bays and estuaries as nurseries, possibly to decrease the risk of mortality of newly hatched fish. [2,4]
- The larvae and juveniles are planktivorous, and adults are piscivorous [4]

- Lives from the surf zone to 100 m (330 ft) but most abundant around 30 m (100 ft) [1,4]
- Lies flat and very still, buried or partially buried in sediment on the sea floor where it ambushes its prey, free swimming fish (e.g., Pacific sardine and northern anchovy) [2]

[1] Seafood Watch. 2013. California Halibut.

www.montereybayaquarium.org/cr/cr\_seafoodwatch californicus. 2011 Status of the Fisheries. Cali Fish Bull. 157. 299p

[4] Kucas, S., T. Hassler. 1986. Species Profiles: Life Histories and Environmental Requirements of Coastal Fishes and Invertebrates (Pacific Southwest)- California Report 82 (11.44). U.S. Army Corps of Engineers, TR EL-82-4. 8pp. www.nwrc.usgs.gov/wdb/pub/ s\_profiles/82\_11-044.pdf

[5] Monterey Bayy Aquarium. 2013. On exhibit www.montereybayaquarium.org/animals/

#### Did you know?

Young halibut hatch with eyes on each side of the head. One eye migrates to the other side as the fish matures and settles near the sea floor [3].



FISHERY FACT SHEET

Paralichthys californicus



# San Diego seafood profiles

#### Seasonal availability

• Open year-round except trawl fishery, which is open June 16-March 14 [ii]

#### Managing authority

 California Department of Fish and Game oversees commercial permits & determines/enforces regulations [ii]

#### Gear type

Jalipu

ornia

 50% of landings from bottom trawl, 25% hook-and-line, & 25% set gillnet [i]

#### Status of the fishery

 When caught with hook-and-line or bottom trawl, rated as "Good Alternative" by Monterey Bay Aquarium's Seafood Watch program [iii] • Stock assessments indicate a trend in depletion from 1971-2011, however further data are required [iv].

#### Potential ecosystem impacts

- Degradation of estuaries & bays that halibut depend on for nursery grounds paired with their limited range make them vulnerable to overfishing [iii]
- One quarter of the total catch is caught with gillnets, which can entangle marine mammals & seabirds, so restrictions have been placed on where gillnets can be set [ii]
- Hook-and-line fishing is considered sustainable since gear is rarely in contact with the seafloor
- Stocks are maintained through a minimum size requirement of 55 cm (22") length, which allows a chance

for the fish to spawn before being eligible for take [ii]

#### Reference

[i] Ish, T., F. Stroman. 2011. Sustainable Fishery Advocates Seafood Report: California Halibut. Rep. Monterey Bay Aquarium.org/cr/cr\_seafoodwatch/ content/media/
MBA\_SeafoodWatch\_CaliforniaHalibutReport.pdf
[ii] Fish and Game Commission. California Dept of Fish & Game. 2012. California Commercial Fishing Digest 2012-2013. nrm.dfg.ca.gov/FileHandler.ashx? DocumentD=47779.
[iii] "California Halibut." Seafood Watch. Monterey Bay Aquarium. www.montereybayaquarium.org/cr/ SeafoodWatch/
[iv] United States. Natural Resource Management. Department of Fish and Game. Southern California Halibut Stock Assessment. California Department of Fish and Game, 2011.
[v] Local Catch Monterey Bay. 2013. California Halibut. www.localcatchmontereybay.com/?page\_id=903

#### Did you know?

Fishermen are extremely cautious in handling this predaceous halibut because they know that its extremely sharp teeth can deliver a nasty bite [v].



#### NUTRITION FACT SHEET



# San Diego seafood profiles

#### **Edible portions**

itornia halibu

• Usually available as fillets

#### Culinary uses

- Good advice: cook this fish while fresh!
- Because of the leanness of the fish, freezing can cause the loss of moisture, and it is easy to overcook & dry out. Cook to an internal temperature of 52-54°C (125-130°F) to ensure the fish stays moist and tender [4].
- Common preparations include baked, broiled, batter-fried, grilled, pouched, sautéed, steamed, sushi
- Takes on the flavor of any seasoning or sauces you cook it in, making it a great fish to sauté rather than grill
- Cooking tip: Once sautéed and before it fully cooks, place the pan in the oven to allow the fish to capture the richness of all the flavors [5]

#### Nutritional information

Cooked, dry heat (5.6 oz) [1]

Nutriti	on Facts
Amount Per Serv	
Calories 223	Calories from Fat 42
	% Daily Value*
Total Fat 5g	7%
Saturated Fat 1	3%
Trans Fat	
Cholesterol 65mg	22%
Sodium 110mg	5%
Total Carbohydra	te 0g 0%
Dietary Fiber 0g	0%
Sugars 0g	
Protein 42g	
Vitamin A 6	• Vitamin C 0%
Calcium 10	• Iron 9%
*Percent Daily Value calorie diet. Your dai lower depending on	are based on a 2,000 values may be higher or our calorie needs.
Nutriti	nData.com

#### **Description of meat**

- Lean fish with a mild, sweet flavor
- Meat includes large, white flakes with a firm and tender texture because of its rich oil content

#### **Toxicity report**

• Potentially elevated levels of mercury; safe consumption recommendations are 3 servings per month for adults, 2 for kids 6-12 yrs, & 1 for kids 0-5 yrs old [2,3]

# Seasonal availability

• Available fresh year-round

#### Reference

 SELF Nutrition Data. 2013. "Fish, halibut, Atlantic and Pacific, cooked, dry heat." USDA SR-21, n.d. Web. 10 Aug 2013. <<u>http://nutritiondata.self.com/facts/finfish-and-shellfish-products/4063/2</u>>.

[2] Environmental Defense Fund Seafood Selector. 2013. "Halbiut" <u>http://seafood.edf.org/halibut</u>.

 [3] Seafood Watch. 2013. California Halibut. Monterey Bay Aquarium.

[4] Buchanan, D. 2010. Halibut Culinary Information." Chef's Resources: Culinary Knowledge for Professional Chefs, Foodies, and Culinarians. <u>www.chefs-resources.com/Halibut</u>.
[5] Cooking Channel, Inc., 10 Aug 2013. California Halibut www.cookingchanneltv.com/videos/california-halibut.html.
[6] Shaw, H. 2013. Cooking with halibut, the king of flatfish. About.com. <u>http://fishcooking.about.com/od/meetyourfish/</u> p/halibut\_profile.htm

#### Did you know?

Much halibut sold in markets is the much larger Pacific halibut from Alaska. California halibut will be smaller (landed fish are often 4-12 lbs) and sold as fillets [6].



# STEP 1: CLEAN

#### Tools:

- Sharp Fillet Knife
- Cutting Board

#### Method:

- 1. DIVIDE Lay the fish top side up and cut following the structure of the gill and then all the way down the fish to the tail.
- 2. FILLET 1 On the side of the eyes, cut from the head to the tail, staying just above the rib bones. This may require many separate strokes.
- 3. SEPARATE Fold flesh back and cut along the edge.
- 4. FILLET 2 On the other half, make the same cut from tail towards the head, however stop once the gut sack is reached.

**STEP 2: PREPARE** 

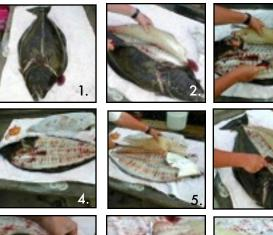






Photo Credit: tillamookbayboathouse.com [1]

- 5. SEPARATE Cut along edge to remove filet and discard the gut sack.
- 6. FILLET 3 and 4 Flip the fish over so the bottom is facing up. Using the same technique as top side, remove two fillets.
- **REMOVE** If desired, cut out the cheeks from both sides. 7.
- 8. SKIN For each of the four fillets, begin to cut 1/2 in. from the tail and slide knife along the tissue to separate filet from skin.
- 9. TRIM Remove any remaining skin, bones or gut sack remnants.

#### San Diego seafood profiles

<u>aralichthys californicus</u>

**CULINARY** 

**INFO SHEET** 

Entrée | Herb Crusted Halibut Adapted from Emeril Lagasse; foodnetwork.com [2]

#### Ingredients (serves 4):

- 4 tsp. lemon zest
- 4 tsp. fresh dill
- 4 tsp. fresh chives
- 4 tsp. fresh parsley leaves, chopped
- 4 tsp. fresh chervil leaves, chopped
- 2 tsp. black pepper
- 4 halibut fillets
- 1 1/2 tsp. salt
- 4 tsp. Dijon mustard 1 tbsp. vegetable oil

#### Method:

- 1. In a bowl, combine lemon zest, dill, chives, parsley, chervil, and black pepper.
- 2. Sprinkle fillets with salt and then coat one side of each fillet with 1 tsp of Dijon mustard.
- 3. Next, press the mustard-coated side into the lemon-herb mixture.
- 4. Add the vegetable oil to a skillet over medium-heat.
- 5. Place fillets, coated side down, into the hot oil.
- 6. Cook for 3 to 3 1/2 minutes, or until crust turns golden.
- 7. Flip and cook for another 3 minutes, until fish flakes easily when scraped with a knife.



Photo Credit: Planet Green; recipes.howstuffworks.com [3]

#### flakes the thickest part of the fillet. Entrée | San Diego Grilled Fish Tacos

TIP: Halibut is done cooking when the tip of a knife easily

Method: SAUCE

paste.

through.

some cabbage.

for up to 4 hrs.

1. In a bowl, combine all ingredients

and whisk until smooth. Refrigerate up

cumin, garlic, salt, and pepper.

2. Rub the fish with the spice paste

3. Oil grill and preheat to medium-

Chop into small pieces.

5. Mix green and red cabbage.

7. Serve with a squeeze of lime.

Add the oil and whisk until a loose

and let marinate in the refrigerator

high. Grill fish 3-4 mins. per side.

4. Wrap stack of tortillas in aluminum

6. To assemble tacos, take 2 tortillas,

spoonful of Pico de Gallo, and

top with fish, a dollop of sauce, a

foil and grill 5 mins., or until heated

Adapted from finecooking.com [4]



to 4 hrs before serving. TACOS

- Photo Credit: Brian Hagiwara; finecooking,com [4] 1. In a small bowl, mix ancho powder, Ingredients (serves 3-4): LIME-CILANTRO SOUR CREAM SAUCE
  - 1/3 c. sour cream
  - 1/2 c. mayonnaise
- 3 tbsp. fresh cilantro, minced
- 1 lime, zested + 1 tbsp lime juice TACOS
- 1 tsp. ground ancho chile powder
  - 1/4 tsp. ground cumin
- 1-2 cloves garlic, minced
- 1/4 tsp. salt
- 1/8 tsp. black pepper
- 1 tbsp. olive oil
- 1 1/2 lb. halibut
- 12 6-in. corn tortillas
- 1 1/4 c. green cabbage, shredded
- 1 1/4 c. red cabbage, shredded
- Pico de Gallo • 2 limes, guartered

University San Diego  Trainfort Wather State [3] Team Planet Green. Emeril's Herb Crusted Halicbut. How Stuff Works www.recipes.howstuffworks.com/emerils-herb-crusted-halib [4] Thompson, Fred. 2009. Grilled Fish Tacos. Fine Cookin

www.finecooking.com/recipes/grilled-fish-tacos.aspx

Fish sticks; halibut cakes; fish n' chips; halibut over greens; parchment baked; chowder.

grilled, poached/pan seared or fried.

Halibut is versatile and is best served baked, broiled,

Compiled by: A. Utter & T.S. Talley, California Sea Grant; A. Batnitzky, Univ. of San Diego under a grant awarded from Collaborative Research Fisheries Research West

UC San Diego

BIOLOGY FACT SHEET



# San Diego seafood profiles

elletia kelleti

#### Taxonomic description

- One of the largest sea snails found in southern California [1].
- Has spindle shaped, spiraled shell that can reach 18 cm (7") in length [1].
- Shells are white to tan with brown spiral lines., but as they age the shell gets covered with light green or purple algae and other encrusting organisms [1].
- The foot tissue is colored yellow with a few black stripes and white spots.

#### Distribution

• Found from central Baja California, Mexico to Point Conception, Calif [1]

#### Life history

- Much is still unknown about its life cycle
- Growth rates are not well studied, but are thought to be slow at 0.75-1 cm

(0.3" to 0.4") per year until sexual maturity; and only 9 cm (3.5") after 20 years [1]

- Females become sexually mature between 6.6 - 7.1 cm (2.6 - 2.8"), slightly smaller for males [1]
- Fertilization is internal with annual spawning periods March – May [2]
- Egg capsules are deposited on hard substrate with fertilized embryos inside that develop and emerge into the water column as free swimming larvae for an unknown amount of time [2]

#### Habitat

- Commonly found in kelp forests and on rocky reef habitats, on both rocky, hard and sandy, soft substrates. [1]
- Usually found from 0 m (0 ft) down to 69 m (230 ft) depths. Rarely found in the intertidal zone, although occasionally at lowest elevations or in tide pools [1,2]

- Are opportunistic carnivores that feed on dead or dying organisms on the sea floor[1] or will actively pursue prey such as turban snails [2].
- Predators include the moon snail, sea stars, octopus, and sea otters [1]
- Can be seen feeding along side its predator the giant sea star.

#### References

 Hubbard, Kristin. 2008. Kellet's whelk.
 Status of the Fisheries Report 2008.
 California Dept. Fish & Wildlife, Available: http://www.dfg.ca.gov/marine/status/
 SIMoN. Sanctuary Integrated Monitoring Network – Kellet's Whelk – Available: http://sanctuarysimon.org/species/kelletia/ kelletii/kellet's-whelk

[3] Rosenthal R.J. 1971. Trophic interaction between the sea star Pisaster giganteus and the gastropod *Kelletia kelletii*. Fishery Bulletin 69: 669-679

#### Did you know?

Kellet's whelk feeds using a prehensile proboscis that extends about twice the length of the shell to reach food in crevices [3].



FISHERY FACT SHEET



# San Diego seafood profiles

<u> <elletia kelleti</u>

#### Seasonal availability

et's whe

 In California, open season from July 1 through the first Wednesday after March 15th unless the Total Allowable Catch of 45,360 kg (100,000 lbs) for the season is reached or projected to be reached in which case the fishery closes [i]

#### Managing authority

• California Department of Fish and Wildlife has recently designated and regulated the species as an "emerging fishery".

#### Gear type

- Caught as bycatch in lobster and crab traps:In 2008, 98% of all harvested Kellet's whelks were taken via lobster and crab traps[ii]
- Harvested by hand by licensed commercial fishermen (divers collect further than 305 m or 1000 ft beyond the low tide mark)

#### Status of the fishery

- Commercial fishery relatively new; minimal information on the impact of recent increased commercial demands.
- Potentially vulnerable to overfishing due to slow growth rates and need for relatively high density for aggregate spawning.
- <u>However</u>, if the Total Allowable Catch limits are coupled with collaborative data collections & management decisions, responsible growth of this fishery should continue.
- Not yet assessed in the common sustainable fish guides (e.g., NMFS Fish Stock Sustainability Index, Monterey Bay Aquarium Seafood Watch, NOAA Fishwatch.)

#### Potential ecosystem impacts

 Intensive removal of this predaceous whelk, may increase numbers of its prey, grazers of kelp & other seaweeds (e.g., urchins, limpets, and snails) [iii], which can lead to seaweed overgrowth in rocky reefs & kelp forests [iv].  Collection methods are low impact—with hand (diver) collection having virtually no impact, and traps potentially causing damage to the seafloor in rough conditions.

#### References

 "Kellet's Whelk Fishing Regulations." Invertebrate Management Project. Department of Fish and Wildlife, 14 Mar. 2012. <u>www.dfg.ca.gov/marine/invertebrate/</u> kelletswhelk.asp.

[ii] Hubbard, K. 2008. Kellet's whelk, Kelletia kelletii. Status of the Fisheries Report 2008. California Department of Fish and Wildlife. 28 July 2013. < <u>https://</u>

nrm.dfg.ca.gov/FileHandler.ashx? DocumentID=34437&inline=true>

[iii] Halpern et al. 2006. Strong Top-Down Control in Southern California Kelp Forest Ecosystems. Science312: 1230-1232.

[iv] Denny, M. W., S.D. Gaines. 2007. Encyclopedia of tidepools and rocky shores. Berkeley: University of California Press.

#### Did you know?

Whelk landings in California likely pre-date 1979, but started to steadily increase in 1993 with the highest take in 2006 at 87 metric tons (the cargo capacity of a Boeing 747)!



NUTRITION FACT SHEET



# San Diego seafood profiles

elletia kelleti

#### **Edible portions**

et's whe

• Muscular foot which is similar to abalone.

#### **Description of meat**

- Flesh is firm and chewy if untenderized, firm and tender once tenderized.
- Meat is known to be juicy and salty [3]

#### Culinary uses

- Meat is usually removed from shell for use [e.g., 5]
- To tenderize, meat may be frozen for 5 min, pounded, or pressure cooked.
- Minimal cooking required, 10-15 min in boiling salt water does the trick
- Can serve from shell after lightly boiling
- Use in soups, chowders, fish pies, pasta dishes & seafood salads.
- Featured ingredient in whelk fritters & scungilli, a classic Italian salad

#### Nutritional information

Whelk, cooked, moist heat (3 oz)[1]

Nutritie	on Facts
Amount Per Serv	ng
Calories 234	Calories from Fat 6
	% Daily Value*
Total Fat 1g	1%
Saturated Fat 0	9 0%
Trans Fat	
Cholesterol 111m	37%
Sodium 350mg	15%
Total Carbohydra	te 13g 4%
Dietary Fiber 0g	0%
Sugars	
Protein 41g	
Vitamin A 3	6 • Vitamin C 10%
Calcium 105	6 • Iron 48%
*Percent Daily Valuer calorie diet. Your dail lower depending on	are based on a 2,000 y values may be higher or your calorie needs.
Nutritic	mData.com

#### **Toxicity report**

• No known toxins.

#### Seasonal availability

• Available fresh from July - March[4]

#### References

[1]SELF Nutrition Data. 20013. "Mollusks, whelk, unspecified, cooked, moist heat. <u>http://</u> nutritiondata.self.com/facts/finfish-and-shellfishproducts/4200/2

[2]Waterman, J.J. 2001. Processing Mussels, Cockles and Whelk. Food and Agriculture Organization. Ministry of Agriculture, Fisheries and Food. www.fao.org/wairdocs/tan/x5894e/ x5894e00.HTM.

[3]BBC. 2013. Whelk Recipes. BBC - Food Ingredients. www.bbc.co.uk/food/whelk.
[4]Hubbard, K. 2008. Kellet's whelk, Kelletia kelletii. Status of the Fisheries Report 2008.
California Department of Fish and Wildlife. 28 July 2013. < https://nrm.dfg.ca.gov/FileHandler.ashx?</li>
DocumentID=34437&inline=true>

DocumentID=34437&inline=true> [5] "Cleaning a whelk." YouTube. Posted 20 Feb 2009 by sellsfish. Web. 28 July 2013. < <u>http://</u> www.youtube.com/watch?v=L8teuNuqRsg>.

#### Did you know?

Prehistoric snack? Kellet's whelk shells have been found in archeological and paleontological sites in Southern California [ii]



Compiled by: K. Shabaz, A. Batnitzky, Univ. of San Diego; T.S. Talley, California Sea Grant under a grant awarded from Collaborative Research Fisheries Research West

#### **CULINARY INFO SHEET**

# **STEP 1: CLEAN**

#### Tools:

- Stiff Brush
- Large Pot
- Water
- Salt
- Stove
- Removal Tool
- Small Sharp Knife

#### Method [1]:

- 1. CLEAN In large pot, bring water to a boil. In the meantime, scrub whelk
- shells with a stiff brush to remove any excess debris. 2. BOIL Once water is boiling, add a pinch of salt and cook whelk for 10 minutes\*.
  - \*Be sure not to overcook or whelks will be tough!

**STEP 2: PREPARE** 

- 3. COOL Drain and let sit until cool enough to handle shells.
- 4. REMOVE Insert a small knife or fork into the flesh protruding from the shell and pull gently. All of the flesh may come out, or only the edible part (portion on the right in photo 1.).
- 5. RINSE Clean under running water, keeping only rubbery edible parts.
- 6. EMPTY Locate the mouth, between the two short tentacles (photo 2.). Insert the fillet knife into the mouth, sharp side up. Split the gut open and wash out the contents (photo 3.).
- 7. TRIM Slice off the operculum (the "door" at the entrance of the shell).
- 8. PREPARE OR PRESERVE If desired, flesh can be pounded for added tenderness. The whelk can be eaten immediately or frozen for later use (photo 4.).

San Diego seafood profiles

elletia kelletii

#### Appetizer | Sautéed Whelks with Aioli Adapted from the globe and mail.com [2]

#### Ingredients (serves 4):

- Aioli
  - 2 egg yolks 1 1/2 tbsp. Dijon mustard
  - 1/2 tbsp. garlic, chopped
  - Pinch of salt and pepper
  - 3 tbsp. water
- 1 c. extra virgin olive oil Whelks
  - 2 tbsp. extra virgin olive oil
  - 3 tbsp. butter
  - 1/2 lb. (~6) whelks, cleaned Pinch of salt
  - and pepper 3 tbsp. shallots,
  - minced

sautéed.

Photo Credit: The Globe and Mail [2]

#### Method:

- Aioli
- 1. Whisk together all ingredients except for olive oil.
- 2. Once combined, slowly add olive oil.
- 3. Add salt and pepper, to taste. Whelks
  - 4. Place whelks in a large pot, cover with salted water, and boil for 45 minutes. Follow above cleaning instructions from "3." forward.
- 5. In a pan, heat olive oil and butter.
- 6. Add whelks and season with salt and pepper, to taste.
- 7. Sauté 30-45 seconds, until heated thoroughly.
- 8. Before removing from pan, mix in shallots.
- 9. Plate whelk and drizzle with aioli. If desired, serve over greens & fresh tomatoes.

# I Entrée | Garlic Butter Whelks over Spaghetti

TIP: Boiled whelks are done cooking when they are

tender enough to be easily pierced with a fork.

Adapted from awellseasonedlife.com [3]

#### Ingredients (serves 4):

- 1 lb. (~12) whelks, cleaned
- 7 cloves garlic, chopped
- 3/4 c. extra virgin olive oil
- 1/2 bunch parsley, chopped
- 1 c. white wine\* \*Non-alcoholic substitution: 1/2 c. vinegar +
- 1 tbsp. sugar + 1/2 c. water
- 1/4 tsp. pepper + pinch of salt
- 1 lb. spaghetti

#### Method:

- 1. In a pot, heat 5-6 cups water. Once it reaches a boil, add a dash of salt.
- Submerge whelks in boiling water. Simmer several hours, until tender. Follow above cleaning instructions from "3." forward.
- 3 Turn off heat, set aside broth and cut the whelks into bite-sized pieces.
- In a deep skillet, heat oil and sauté garlic for 2-3 mins.
- 5. Add the whelks, wine and broth to the skillet, adding salt to taste.
- Simmer in skillet for 20 mins to 1 hr. Before removing from heat, add parsley and 6. a tbsp. of oil.
- 7 In a separate pot, boil pasta until almost tender. Drain pasta, add to the broth, and continue cooking until pasta is done.
- 8. Serve immediately with a sprinkle of parsley.

[3] O' Biso, Carol. 2012. A Delectable Spaghetti. A Well Seasoned Life. www.awellseasonedlife.com/a-well-seasoned-life/2012/04/a-

Pickled whelks; chowder; whelks tossed with salad greens.

Whelks are best eaten boiled, poached, steamed or

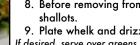


Photo Credit: Andrew Grygus; clovegarden.com

Photo Credit: awellseasonedlife.com [3]



University San Diego

UC San Diego







BIOLOGY FACT SHEET <image>

# San Diego seafood profiles

ilus galloprovincialis

#### Taxonomic description

**Activerranean musse** 

- Also known as the black mussel because the shell can be dark blue or brown to an almost black color, relatively smooth.
- Two shells are equal, each with a rounded and a slightly bent edge
- Can grow up to 15 cm (6") but is typically found to grow between 5-8 cm (2-3") [3].

#### Distribution

• Native to the Mediterranean coastline, but found around the world due to unintentional transport of the larvae and adults in ballast water and hull fouling communities of ships traveling overseas for shipping and trade; and intentional introductions for aquaculture [3].

#### Life history

- Fast growing with high reproductive output
- Can attain 7 cm within its first year at favorable sites [3]
- Can reproduce multiple times per year and reach sexual maturity in 1-2 years
- Reproduces through broadcast spawning, or releasing gametes into the water column [1]
- Fertilized eggs develop into freeswimming larvae, which then attach to rocks.

#### Habitat

- Found mostly on temperate sheltered and exposed rocky shores; attaches to rocks using byssal threads.
- Extremely tolerant to environmental changes [3].

- Mostly found in the intertidal zone where there are intermediate levels of wave exposure. [3]
- Able to hybridize with sister taxa, including M. trossulus (bay mussel) which is native in California.
- Feeds by filtering particles through gills
- Main predators include sea stars & gulls.

#### References

 Van Erkom Schurink, C. & Griffiths, C.L. 1991. A comparison of reproductive cycles and reproductive output in four southern African mussel species. Marine Ecology Progress Series 76: 123–134.
 "Mediterranean Mussel Mytilus Galloprovincialis." Department of Agriculture, Forestry and Fisheries. Department of Agriculture, Forestry and Fisheries.
 Web.
 GISD. 2012. Global Invasive Species Database -

 [3] GSD. 2012. Global invasive species Database -Mytilus galloprovincialis -Available from http:// www.issg.org/database/species/ecology.asp?
 si=102&fr=1&sts=sss&lang=EN
 [4]http://www.sciencedaily.com/releases/ 2013/07/130723113657.htm

#### Did you know?

Nature's bungee cords! Byssus threads, which mussels use to attach themselves to rocks, are stretchy but also strong so are being explored for uses such as body armor, architectural engineering, and surgical sutures [4].



Mediterranean muss Mytilus galloprovincialis

FISHERY FACT SHEET



# San Diego seafood profiles

#### Seasonal availability

• Available year-round

#### Managing authority

- Growing methods & product are regulated by federal, state & local agencies: Army Corps of Engineers (lead), NOAA, U.S. Fish & Wildlife Service, US. Dept of Agriculture, Food & Drug Administration, California Dept. of Public Health Services, California Dept. of Fish and Wildlife, County Dept of Public Health) [i].
- Pacific Coast Shellfish Growers Association is an industry-based organization that includes & represents growers along the U.S. Pacific coast in establishing science-based farming practices, & ensuring environmental protection, shellfish safety, & support with regulatory, technology & marketing updates.

#### Gear type

 Grown off bottom in the water column on vertical lines of rope supported by buoys. When it is time to harvest, ropes are lifted using booms over a boat deck and the mussel is collected. [ii]

 No fertilizers, chemicals or antibiotics addedfood is naturally occurring phytoplankton.

#### Status of the fishery

- Most U.S. farms collect mussel larvae from wild populations and transfer them to the farm for grow-out to adults [v]. This has little effect on wild populations due to the mussel's high reproductive rates.
- Recent technology has allowed culturing of larvae on the farm [i]

#### Potential ecosystem impacts

• Aquaculture reduces the pressure on local natural populations and limits the need for imported seafood.

• The presence of mussel and racks create habitat for marine plants and animals, and improve water quality by the mussel filtering algae and particulates. Some benthic disturbance results from shading and organic accumulations beneath racks [i]. • Introduced species that is tolerant of a widerange of conditions allowing it to thrive in local coastal ecosystems if released as larvae or adults [i, iii].

• Considered "naturalized" & hybridizes with the native blue mussel, *M. trossulus* [iv].

#### Reference

[i] FishWatch. 2013. Blue mussel. NOAA FishWatch U.S. Seafood Facts. http://www.fishwatch.gov/ seafood\_profiles/species/mussels/species\_pages/ blue\_mussel\_farmed.htm
[ii] Carlsbad Aquafarm. Prod. Brian Robles and Cindy Kendrick. Green-Scene, 2013. YouTube.
[iii] Lockwood, B.L., G.N. Somero. 2011. Invasive and Native Blue Mussels (genus Mytilus) on the California Coast: The Role of Physiology in a Biological Invasion. Journal of Experimental Marine Biology and Ecology

400: 167-174.

[iv] Shinen JS, Morgan SG. 2009. Mechanisms of invasion resistance: competition among intertidal mussels promotes establishment of invasive species and displacement of native species. Mar Ecol Prog Ser 383: 187-197.

[v]European Commission. 2013. Fisheries. <u>http://</u> ec.europa.eu/fisheries/marine\_species/ farmed\_fish\_and\_shellfish/mussels/index\_en.htm

#### Did you know?

The first recorded organized shellfish farm was a mussel farm in France in 1235 where they cultured mussels on wooden stakes [v].



#### NUTRITION FACT SHEET



# San Diego seafood profiles

#### **Edible portions**

• Entire contents of the shell

#### Culinary uses

- Best fresh, but may be frozen
- Generally cooked whole, for example, steamed until the shell opens.
- Add mussel to a pan containing favorite ingredients, such as olive oil, garlic, lemon, wine, and red peppers, over medium heat. Once open and cooked, it's ready to eat!
  Other recipes include: paella, seafood

couscous, Mediterranean fettuccine, cioppino [4]

#### Description of meat

- Much meatier than most other mussels
- Delicate flavor with a rich, buttery texture

#### Seasonal availability

 Available farm fresh in San Diego yearround[2]

#### Nutritional information

Cooked, moist heat (3 oz) [1]

Nutri Serving Size		Гас	15
Amount Per	Servina		
Calories 146		Calories from	n Fat 34
		% Daily	Value*
Total Fat 4g			6%
Saturated	Fat 1g		4%
Trans Fat			
Cholesterol 4	48mg		16%
Sodium 314r	ng		13%
Total Carboh	ydrate 6g	)	2%
Dietary Fib	er Og		0%
Sugars			
Protein 20g			
Vitamin A	5% •	Vitamin C	19%
Calcium	3% •	Iron	32%
*Percent Daily calorie diet. You lower depending	ur daily valu	les may be high	
Nu	utritionDa	ta.com	

#### **Toxicity report**

• Farmed mussels are controlled and monitored for safety with no reported contaminants.

• Collecting mussel from local bays is not recommended; biotoxin levels are often unmonitored and depend on quickly fluctuating water quality and algal blooms of the bay. Many of these toxins cannot be cleared with freezing or cooking [3]

#### Reference

[1] SELF Nutrition Data. 2013. Mollusks, mussel, blue, cooked, moist heat. < <u>http://nutritiondata.self.com/</u>facts/finfish-and-shellfish-products/4187/2>
[2] Richards, John B., and George A. Trevelyan. "Culture of Mussels." Trans. California's Living Marine Resources: A Status Report. California Department of Fish and Game, 2001. Web. 10 Aug. 2013. <<u>http://</u>nrm.dfg.ca.gov/FileHandler.ashx3
DocumentID=34257>

DocumentID=34257>. [3] "Mediterranean Mussels." FishChoice.com. FishChoice Inc., n.d. Web. 10 Aug 2013.

- www.fishchoice.com/buying-guide/mediterraneanmussels.
- [4] This is a great source for all types of recipes. "Mediterranean Mussel Recipes." Yummly. www.yummly.com/recipes/mediterranean-mussels
- [5] www.wildcoast.co.za/facts-about-mussels

#### Did you know?

Pale white mussel meat indicates a male, and a warmer, more orangey color indicates

a female [5].



Compiled by: K. Shabaz, A. Batnitzky, Univ. of San Diego; T.S. Talley, California Sea Grant under a grant awarded from Collaborative Research Fisheries Research West

#### STEP 1: CLEAN

#### Tools:

- Bowl
- Cold Water
- Towel
- Slotted Spoon
- Toothbrush

#### Method [1]:









Species pictured

mussel

- 1. SORT Discard of any broken or dead mussels (those with open shells that do not close after being lightly tapped on the counter).
- 2. CLEAN Right before cooking, soak mussels in a bowl of cold water for 20 minutes so they can expel any sediment.
- 3. DEBEARD Locate the beard (little brown threads), and pull towards the hinge-end of the mussel. Use a towel to gain a better grip.
- 4. DRAIN Use a slotted spoon to transfer the mussels to a fresh bowl of cold water.
- 5. BRUSH Use a toothbrush to scrub off any growth clinging to the shell and then rinse under running water.
- 6. DRY Pat mussels dry before cooking.

#### San Diego seafood profiles

Ingredients (serves 4-6): • 1/4 c. all-purpose flour

\*Non-alcoholic substitution: 1/2 c. vinegar +

1/2 tsp. fresh thyme, chopped

3 lbs. mussels, cleaned

1 c. dry white wine\*

1 tbsp. sugar + 1/2 c. water

1/8 tsp. black pepper

3 tbsp. unsalted butter

1/2 of a bay leaf

ytilus galloprovincialis

**lediterranean mus** 

**STEP 2: PREPARE** Appetizer | French Steamed Mussels

# Entrée | Spicy Tomato Sauce Mussels over Linguini

TIP: Mussels are done cooking when they have an open shell.

Adapted from montereybayaquarium.com [3]

# Ingredients (serves 4): Method:

- 4 tbsp. olive oil

- 1 28-oz can Italian tomatoes in puree
- \*Non-alcoholic substitution: 1/2 c. vinegar + simmer until thick, about 15 1 tbsp. sugar + 1/2 c. water
- 1 1/2 tbsp. fresh thyme, minced

Aquarium

University San Diego

- 1/4 c. chopped Italian parsley

Monterey Bay



- 1. In a pot, heat 2 tbsp. oil over medium heat. Add onion, garlic, and pepper flakes. Sauté for 5 minutes, or until golden in color. 2. Add tomatoes, 1/2 c. wine,
  - thyme, and tomato paste. Bring to a boil, then reduce heat and minutes. Stir often, breaking up tomatoes. Season with salt and
- pepper, to taste. 3. Cook pasta in salted water for 10 mins, until tender but firm.
- 4. Add remaining wine and all the capers to the sauce and boil.
- 5. Place mussels in broth and cook 4 mins, or until mussels open.
- 6. Drain pasta and place in sauce. 7. Add remaining oil and stir over
- high heat for 1 min.
- 8. Serve with sprinkle of parsley.



- Method: 1. In a bowl, mix together flour and 4 c. of water. Submerge the cleaned mussels into the mixture, adding additional water as needed to cover the mussels. Allow the mussels to soak at least 30 minutes.
- 2. Combine wine, onion, parsley sprigs, bay leaf, thyme, pepper, and butter in a stockpot. Bring to a simmer over high heat.
- 3. Drain the mussels from the mixture and rinse with fresh water.
- 4. Add mussels to stockpot and cook for 5 mins. Shake the pot frequently for even cookina.
- 5. Serve in a bowl with cooking broth, parsley and a side of toasted baguette.

Mussels are best eaten steamed, baked, or grilled.

Curried mussels; stuffed mussels; paella; mussels in saffron cream.



Compiled by: A. Utter & T.S. Talley, California Sea Grant; A. Batnitzky, Univ. of San Diego under a grant awarded from Collaborative Research Fisheries Research West

12

1/2 red onion, chopped 2 garlic cloves, sliced 1/2 tsp. red pepper flakes

# 1 c. dry white wine\*

- 1 tbsp. tomato paste
- Pinch salt + black peper
- 1 lb. linguini
- 1/4 c. drained capers ٠
  - 2 lbs. mussels, cleaned
- Photo Credit:



- UC San Diego

Adapted from Julia Child's "Mastering the Art of French Cooking" [2]

CULINARY

INFO SHEET

BIOLOGY FACT SHEET



# San Diego seafood profiles

rassostrea gigas

#### Taxonomic description

**NSI** 

- Elongated, sculpted shell with rounded radial folds (wavy) [3].
- Shell is rounded with fluting when grown on hard substrate; oval, smooth on soft substrate
- Shell color is usually white with purple streaks & spots, inside of shell is white with a purple hue over muscle scar[1,2]
- Shell length is normally 10-15 cm (4-6'), but as long as 38 cm (15') [1]

#### Distribution

- Occurs naturally in estuarine & coastal waters of Japan and Southeast Asia [1,2]
- Introduced around the world as a way to revive exploited oyster stocks [2]
- In No. America, it occurs from southeastern Alaska to Baja California

#### Life history

- Can live up to 30 years, but fully mature and able to reproduce after 1 year [2]
- Grows 2.5 cm (1") per year. [3]
- Begins life as a male, but after a year functions as a female [3]
- Spawning is temperature dependent, usually occurring when warm (i.e., often summer breeders)
- Minimum reproduction temperature is 15° C (59° F), maximum temperature is 34° C (93.2° F) [3]
- Fertilization occurs externally, freeswimming larvae group together to find suitable habitats on which to settle.[3]

#### Habitat

• Found in sheltered waters, from slightly above sea level to subtidal depths of 3 meters (9.8 ft) [3]

- Settles on hard surfaces, such as rocks, pier pilings, shells of adult oysters or other shellfish species [3]
- Filter feeder, feeds on phytoplankton & detritus in the water
- Predators include seastars, crabs, benthic feeding fish, and wading birds [3]

#### References

 Moore, T.O., J.D. Moore. 2008. Culture of oysters. Status of the fisheries report. California Dept. of Fish and Wildlife.
 Nehring, S. 2011. NOBANIS – Invasive Alien Species Fact Sheet – Crassostrea gigas. – From: Online Database of the European Network on Invasive Alien Species - NOBANIS www.nobanis.org.
 NIMPIS 2013, Crassostrea gigas reproduction and habitat, National Introduced Marine Pest Information System. www.marinepests.gov.au/nimpis


[4] http://animals.nationalgeographic.com/

#### Did you know?

It is possible for members of the food oyster family, like this one, to produce pearls but they are in a different family than the pearl oysters [4].



FISHERY FACT SHEET



# San Diego seafood profiles

#### Seasonal availability

• Available year-round when farm-raised

Crassostrea gigas

#### Managing authority

- Growing methods & product are regulated by federal, state & local agencies (e.g., Army Corps of Engineers (lead), NOAA, U.S. Fish & Wildlife Service, US. Dept of Agriculture, Food & Drug Administration, County Dept of Public Health) [i].
- Pacific Coast Shellfish Growers Association is an industry-based organization that includes & represents growers along the U.S. Pacific coast in establishing science-based farming practices, & ensuring environmental protection, shellfish safety, & support with regulatory, technology & marketing updates.

#### Gear type

 Grown in trays submerged in a local embayment. Removed every 3 weeks, rinsed, and put in tumbler, which mimics wave action & breaks off the leading edge where shell grows. When put back in trays, oyster repairs shell, resulting in a deeper, cupped shape shell & fatter oyster [ii]

• No fertilizers, chemicals or antibiotics addedfood is naturally occurring phytoplankton.

#### Status of the fishery

 Most U.S. farms produce their own juvenile oysters (called "seed") from selected broodstock [i].

#### Potential ecosystem impacts

• Aquaculture reduces the pressure on local natural populations and limits the need for imported seafood.

Shells are recycled for uses in the environment (e.g., nest material for endangered least terns or used in construction by humans) [ii]
This oyster is potentially invasive in local ecosystems due to culinary preference of this Japanese species over the native (i.e., it is prevalent), fast growth and reproductive rates, and tolerance to a wide range of environmental conditions [ii, iii, iv] Potentially contributes to spread of other introduced species (e.g., Atlantic oyster drill)
Improves water quality through its feeding activity which removes algae and particulates.

#### Reference

 [i] FishWatch. 2013. Pacific oyster. NOAA
 FishWatch U.S. Seafood Facts. www.fishwatch.gov/ seafood\_profiles/species/oyster/species\_pages/ pacific\_oyster\_farmed.htm

[ii]Carlsbad Aquafarm. Prod. Brian Robles and Cindy Kendrick. Green-Scene, 2013. YouTube.
[iii] University of California Davis. 1996. California Oyster Culture.California Aquaculture. University of California, Davis Department of Animal Science, [iv] Johnson, C.S. "A new oyster invades" <u>http://</u> caseagrantnews.org/2013/07/02/a-new-oysterinvades/ July 2013.

[v] Washington Dept of Fish and Wildlife. 2013. http://wdfw.wa.gov/fishing/shellfish/oysters/ facts.html

#### Did you know?

It is a myth that oysters are poisonous during months without the letter "R" in them (summer months); a lot of energy is put into reproduction in these months leaving the meat too thin and watery for marketing [v].



Pacific oysi Crassostrea gigas

NUTRITION FACT SHEET



# San Diego seafood profiles

#### **Edible portions**

• Entire contents of the shell

#### Culinary uses

• Local oysters are available fresh; imported can be found canned, or frozen [3]

Shucking, or opening, the oyster requires a special shucking knife inserted into the shell to pry it open, and to cut the hinge and adductor muscle in order to remove meat [e.g. 4].
Many people prefer raw oyster, but they can also be roasted, steamed, fried, scalloped, stewed, baked, stuffed, boiled, marinated, poached and sautéed

• Used in various recipes, such as oyster stew, pan fried oysters, scalloped oysters with fennel, glazed oysters on crab and leeks, and chicken with oysters and straw mushrooms [e.g. 5]

#### Description of meat

- The sweet and mild flavor is highly valued
- Has a salty kick with a delicious buttery texture

#### Nutritional information

Raw (50g or 1.8oz) [1]

Alloulit Fel	Serving			
Calories 41	-	(	Calories from	n Fat 10
			% Daily	Value*
Total Fat 1g				2%
Saturated	Fat Og			1%
Trans Fat				
Cholesterol	25mg			8%
Sodium 53m	9			2%
Total Carbol	ydrate 2	2	g	1%
Dietary Fit	er Og			0%
Sugars				
Protein 5g				
Vitamin A	3% •		Vitamin C	7%
Calcium	0%		Iron	14%

#### Seasonal availability

• Available farm fresh in San Diego year-round

#### **Toxicity report**

 There are no reported contaminants from local farm raised oyster [6]; wild caught oyster from San Diego are not recommended for consumption without bay water quality and oyster toxicity analyses.

#### Reference

[1] Seafood Health Facts. Pacific Oyster, 2013. <<u>http://</u>seafood.healthfacts.org/seafood\_choices/oysters.php>.
[2] Moore, T. 2008. Pacific Oyster, Crassostrea gigas. Status of the Fisheries Report 2008. California Dept of Fish & Wildlife. http://dfg.ca.gov/serp.html?
g=pacific+oyster&cx=001779225245372747843%3A3y4
rnpójPny&cof=FORID%3A10&ie=UTF-8
[3] EDF Seafood Selector. 2013. Monterey Bay Aquarium Foundation .http://seafood.edf.org/oysters.
[4 SeafishTheAuthority, 2013. How to prepare Pacific Oysters. www.youtube.com/watch?v=qchyv\_HrSHc.
[5] Pacific Coast Shellfish Growers Association, 2013. http://pcsga.org.previewdns.com/recipes.nutrition/.
[6] The Super Green List. 2013. Monterey Bay Aquarium Seafood Watch. www.montereybayaquarium.org/cr/cr\_seafoodwatch.fs/w\_health.aspx
[7] Main, E. 2013. 6 Surprising Facts about oysteres.
Rodale News. www.rodale.com/benefits-eating-oysters.02

#### Did you know?

Oysters are an aphrodisiac... maybe. Oysters contain more zinc than other foods, and zinc is a key mineral for sexual health in men (severe deficiency can lead to impotence). It is more likely, however, that the power of suggestion is stronger than any direct effect [7]!



Compiled by: K. Shabaz, A. Batnitzky, Univ. of San Diego; T.S. Talley, California Sea Grant under a grant awarded from Collaborative Research Fisheries Research West

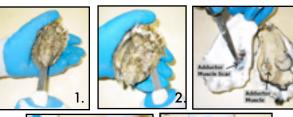
# **STEP 1: SHUCK**

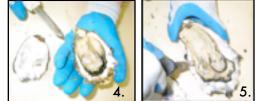
#### Tools:

- Shucking or oyster knife
- Garden gloves

#### Method:

- 1. TWO TECHNIQUES are side-entry and hinge-entry shucking, presented here is the hinge-entry shucking method [1]
- POSITION oyster cupped side down, with the hinge facing you (Fig.1).
- 3. SEPARATE Insert the tip of the oyster knife between the two shells where they join at the hinge (Fig. 1). Use a





Photos: <u>http://wdfw.wa.gov/fishing/shellfish/oysters/</u> how\_to\_schuck.html [1]

twisting motion to gently pry the shells slightly apart. Move the blade forward along the "roof" of the top shell and sever the adductor muscle where it joins the top shell (approximately the "2 o'clock" position, fig. 2,3). When the muscle has been severed, the top shell will "give" a little.

- 4. PRY APART Gently pry the top shell away from the bottom shell with the knife blade. With the shells just slightly apart, use the knife blade to gently scrape any remaining oyster tissue off the inner top surface of the shell. Remove the top shell (Fig. 4).
- 5. FINISH Move the knife blade underneath the oyster meat and cut the adductor muscle where it is attached to the bottom shell (fig. 5)

# **STEP 2: PREPARE**

#### San Diego seafood profiles

Crassostrea gigas

CULINARY INFO SHEET

# Starter | Chili & Coriander Oysters

Adapted from Riaboo; nibbledish.com [2]

#### Ingredients (serves 6):

- 12 Fresh oysters
- 1 Red chili pepper, large
- 1/2 Cucumber, medium-sized
- 2 limes, juiced
- 1/2 cup fresh coriander
- 1 red onion, medium-sized
- 2 tbsp virgin olive oil
- salt & pepper to taste

#### Method:

 De-seed the chili pepper, put it in a blender along with cucumber, onions, coriander, lime juice and olive oil. Blend for a few seconds to roughly chop.

Photo: www.nibbledish.com/

with-chilli-and-coriander [2]

people/Riaboo/recipes/oysters-

- 2. Put the mixture in a bowl and add salt & pepper to taste.
- 3. Clean the oysters under running cold water using a brush to get rid of grit and sand.
- 4. Open the oysters and arrange on a large plate, then spoon the dressing on top.

Tip: Prepare the dressing ahead of time and refrigerate.

#### Light Entrée | Elegant Oyster Soup Adapted from DSPROUT, allrecipes.com [3]

#### Ingredients (serves 6):

- 2 tablespoons butter
- 1/2 cup carrot, finely chopped
- 1/2 cup onion, finely chopped
- 1/2 cup celery, finely chopped
- 1/2 cup button mushrooms, chopped
- 1/2 cup butter
- 1/4 cup all-purpose flour
- 1 quart chicken broth
- 14 ounces artichoke hearts, drained
- 1 bay leaf
- 3/4 teaspoon salt
- 1/2 teaspoon cayenne pepper
- 1/4 teaspoon dried thyme
- 1/4 teaspoon dried oregano
- 1/4 teaspoon dried sage
- 1 cup heavy cream12 shucked oysters and juice



- In a large pot, saute chopped carrot, onion, celery and fresh mushrooms in 2 tablespoons of butter for 5 minutes or until the onions are transparent.
- In another large pot, melt 1/2 cup butter and stir in the flour. Cook for 5 minutes.
- Whisk in the chicken broth to the flour mixture. Add the sauteed vegetables, artichokes hearts, bay leaf, salt, cayenne pepper, thyme, oregano and sage. Simmer for 30 minutes over medium heat.
- Whisk in cream and add oysters; bring to a simmer, but do not boil.

Oysters may also be grilled, fried, baked, stuffed, or roasted

#### OTHER RECIPE IDEAS:

Oysters casino, scalloped oysters, oysters Rockefeller, or raw with a squeeze of lemon and dash of hot sauce Sea Grant California UC San Diego

.....

http://wdfw.wa.gov/fishing/shellfish/oysters/how\_to\_schuck.html
 www.nibbledish.com/people/Riaboo/recipes/oysters-with-chilli-and

[3] http://allrecipes.com/Recipe/Elegant-Oyster-Soup/Detail.aspx?evt19=1

16

# Pacific rock crabs

ed: Cancer productus ellow: Cancer anthonyi rown: Cancer antennarius

BIOLOGY

FACT SHEET



# San Diego seafood profiles

#### Taxonomic description

- Distinguished by their broad carapaces (outer shell) and claws [2]
- Males have slender abdomens and are larger than females, which have broad abdomens where they carry eggs [1,2]
- These crabs grow to different sizes, but rarely exceed 20 cm (8") in width. [1]
- The red rock crab is brick red in color, the brown crab is dark brown with red spots, the yellow crab is light brown to pale yellow with no spots [2]

#### Distribution

- Found along California's coastline, from Baja California to Washington [2]
- Though the three species ranges overlap, red rock crab is most common in northern California, the brown crab in central California and the yellow crab in southern California [1]

#### Life history

- Grow in steps, molting the external shell at each step [1].
- Mating occurs throughout the year, but peaks in Spring in California, and happens when females have soft shells just after molting [1].
- Three months after mating, eggs are produced and then fertilized from a sperm packet left by the male during mating. The female carries the eggs for six to eight weeks until they hatch [1].
- Larvae are planktonic and go through seven developmental molts before settling to the bottom as juveniles [1].

#### Habitat

• Found mostly from the low intertidal to greater than 100 m (328 feet) depth [1].

- Are commonly found in rocky substrates, except for the yellow rock crab which lives on sandy bottoms [1].
- Act as predators and scavengers, using their claws to feed on shelled animals such as snails and clams [1]
- As juveniles they are prey to commercial fishes and invertebrates like octopus [2].
- Adults contribute to the diet of the threatened southern sea otter and other species [2].

#### Reference

 Leet, W.S. 2001. Rock Crab. California's Living Marine Resources: A Status Report. California Department of Fish and Wildlife.

[2] Carroll, J.C., R.N. Winn. 1989. Species profiles: life histories and environmental requirements of coastal fishes and invertebrates (Pacific Southwest)-brown rock crab, red rock crab, and yellow crab. U.S. Fish Wildl. Serv. Biol. Rep. 82(11.117). U.S. Army Corps of Engineers, TR EL-82-4. 16 pp [3] Schmitt, W. L. "The Marine Decapod Crustacea of California:." Google Books. N.p., n.d. Web. 7 Aug. 2013.

#### Did you know?


Crustacean chivalry: Males will often guard a female who is preparing to molt, by holding her under his abdomen [2].



# Y U O

rown: Cancer antennariu ellow: Cancer anthony ed: Cancer productus

**FISHERY** 



San Diego seafood profiles

#### Seasonal availability

• Year-round [i]

#### Managing authority

• As of 2002, the Fish and Game Commission was authorized to adopt regulations to manage annual general trap permits & catch regulations in accordance with the Marine Life Management Act of 1998 [ii]

#### Gear type

- Baited rectangular traps made of welded mesh or collapsible plastic attached to a buoy.
- Most commercial trapping occurs 27-73 m (90-240 ft) deep on open sandy bottoms or nearby rocky reefs [ii]
- Commercial crab boats are typically small & may set 200+ traps, which must each be raised & emptied every 96 hrs, weather permitting [ii]
- Prior to 1991, only the trapped crabs' claws were harvested; clawless crabs were returned to the ocean with the hope that claws would

regenerate. Today, it is illegal to harvest only claws and most are landed alive for sale at fresh fish markets [ii]

#### Status of the fishery

- There is little to no information on the fishery in California
- One of the only major near shore fisheries with no restricted access and a low capital entry requirement; if these factors result in increased fishing pressure (high intensity for long periods of time), reductions in crab abundance and size may result [ii].
- The fishery is sustained by setting a minimum harvest on pre-reproductive crabs (<4.25 in. width at widest part of the body shell) and by including a 3.24 in escape ring on traps [i]
- Beneficial future management efforts include: increased collaborative data collections, testing effects of a restricted access program in areas of high fishing intensity, gear modifications to reduce bycatch of other species [ii].

#### Potential ecosystem impacts

• No information is available for this particular fishery, but use of baited traps in general may lead to unintended catch, damage to seafloor in rough conditions, and entanglement of marine mammals in buoy lines. Solutions exist for most of these potential effects (e.g., release of bycatch, breakaway lines) [iii]

[i] California Fish and Game Commission. Marine Region. 2013. California Commercial Fishing: Commercial Fishing Digest. State of California. [ii] Parker, D.O. 2002. Annual Status of the Fisheries Report. California Dept of Fish & Wildlife. Marine [iii] Monterey Bay Aquarium. 2013. Fishing Methods ontereybayaquarium.org/cr/cr\_seafoodwatch/ 

[iv] Parker, D.O. 2001. Rock Crabs. California's Living Marine Resources: A Status Report. Calif Dept of Fish & Game.

#### Did you know?

NorCal is missing out: 85-90% of the commercial rock crab landings are in southern California, because the Dungeness crab is the fishery focus in northern California [iv].



# Pacific rock crabs

red: Cancer productus yellow: Cancer anthonyi brown: Cancer antennariu

NUTRITION FACT SHEET



# San Diego seafood profiles

**Edible portions** 

• Claw meat is most commonly eaten, however the entire crab may be used in some recipes.

#### Culinary uses

- Crack the shell as you would an egg: be gentle to not destroy the contents [3]
- Use the claws, or crack the entire shell & clear out guts, to cook in sauce or broth.
- Meat does not re-heat well, but freezes well so freeze until ready for use [4].
- Easy preparation ideas:
  - boil the claws in a broth containing your favorite seasoning and serve with melted butter or mayo
  - cook whole cleaned crab in tomatobased sauce for pasta or pizza
  - cook claws in cioppino, paella, or seafood stew
  - steam or boil claws, remove meat and use in crab cakes or casseroles.

• Popular dishes include crab cakes, bisques and chowders, pastas, and even crab mac-n-cheese [5].

# Nutritional information

Hard shell crab, steamed [1]

Nutrition	Facts
Serving Size 1 cup, coo pieces	ked, flaked and
Amount Per Serving	
Calories 119	Calories from Fat 19
	% Daily Values*
Total Fat 2.08g	3%
Saturated Fat 0.267g	1%
Polyunsaturated Fat 0.	796g
Monounsaturated Fat (	0.328g
Cholesterol 117mg	39%
Sodium 708mg	30%
Potassium 379mg	
Total Carbohydrate Op	0%
Dietary Fiber 0g	0%
Sugars 0g	
Protein 23.64g	
Vitamin A 0%	Vitamin C 6%
Calcium 12%	Iron 6%
* Percent Daily Values are be	ed on a 2000 caloria diat.
Your daily values may be hig	
your calorie needs.	
Nutrition Values are based o SR18	n USDA Nutrient Database

#### **Description of meat**

• Claw meat is very sweet

#### **Toxicity report**

• No known contaminants.

# Seasonal availability

• Available fresh year-round [2]

#### Reference

 Fatsecret. 2013. Steamed Hard Shell Crab. www.fatsecret.com/calories-nutrition/generic/crab-hard-shellsteamed
 California Fish and Game Commission. Marine Region. 2013. California Commercial Fishing: Commercial Fishing Digest. State of California
 http://vimeo.com/54756586
 Shaw, H. 2013. Pacific Red & Rock Crabs: Cheap & Plentiful. Fish & Seafood Cooking. About.com. http:// fishcooking.about.com/od/meetyourfish/p/Pacific crab.htm.
 Slanta Montica Seafood. 2012. Introducing Pacific Stone Crab Meat!. www.santamonicaseafood.com/blog/ 2012/04/10/introducing-pacific:stone-crab.meat/.
 Amistaadt, A.J. How to cook red rock crab. eHow.http:// www.ehow.com/how\_5057747\_cook-red-rock-crab.html

#### Did you know?

For rock crabs 4-6" wide, figure on 8-10 crabs per person if just using the claws [6].



#### **CULINARY INFO SHEET**

orown: Cancer antennarius

ellow: Cancer anthony

ed: Cancer productus

#### **STEP 2: PICKING COOKED CRAB** Tools:

- Nutcracker
- Newspaper (picking gets messy!)

#### Method:

- 1. PREP Remove each claw by grabbing the base and pulling it away. If the crab is small (top shell is <51/2" wide), discard the body or use it in stocks or sauces. If the crab is big also pick the body and legs for meat.

crablobsterrecipes/ss/crab\_picking.html [1]

- 2. PICKING CLAW MEAT Pull the lower part of each claw off. This often pulls the inner claw meat with it, but if needed pinch the meat and pull it away from the cartilage
- 3. Crack the rest of the claw and knuckles with a nutcracker. Gently increase pressure until the claw is cracked, then pick away the shell and extract the meat. If you crush it too forcefully, you will mash the meat and bits of shell will get into it.
- 4. PICKING BODY MEAT Slip your finger under the plate on the bottom of the crab, peel it back by grabbing the base of it, and pull the whole thing away.
- Open the body by wedging your thumbs on opposite sides of the body (fig.1), then pull the top 5. of the crab away from the bottom of the crab. Start cleaning the inside by grabbing the front end of the crab and pinching away the whole mass.
- Remove the feathery gills that line the side of the body, and throw them away. Scrape out the 6. greenish stuff (the liver, also called "mustard"); it's edible and many love it. If you have a female crab you may see bright orange roe, or eggs. Some eat this warmed and served on toast, put into crab cakes, or added to crab soups.
  - Pick out the meat located in cartilage-lined channels in each side of the body.

Jessica, allrecipes.con

Photo: .

1 egg

#### San Diego seafood profiles **STEP 1: COOKING**

# Prep | Boiling rock crab

Adapted from <u>www.ehow.com</u> [2]

#### Tools:

- Live rock crabs
- Large lobster pots, at least 2
- Salt

**NOCK** 

#### Method:

1. Fill a pot with very cold water, add a couple of trays of ice and set it aside.

7.

- 2. Fill another pot with water up to 3-4" from the top. Add 1/4 cup of salt for each gallon of water, and bring to a rolling boil.
- 3. Drop the crabs into the boiling water one at a time, taking care not to overcrowd the pot. Each crab should move freely about in the water with the boiling action. If you have a lot of crabs, cook them in batches.
- 4. Once the crabs have been added and the water stops boiling, cover the pot. Return it to a boil, and continue to cook for 12-15 minutes. When the crabs begin to float to the surface of the water, cook for another 2-3 minutes.
- 5. Remove the crabs from the boiling water with tongs and plunge them immediately into the pot of ice water to halt the cooking process and prevent shrinkage and drying of the meat.
- 6. Cool the cooked crabs in the ice water for 3-4 minutes. Remove them from the water and drain them. You can let them cool further if they're still too warm to handle comfortably with your fingers. It's all right to begin picking out the meat at any time after removal from the ice water.
- 7. Put any unused whole cooked crabs into plastic sealable food storage bags. They'll keep in the refrigerator for up to a week.

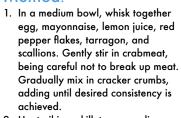
Crab meat can be picked before serving for use in recipes, or after serving to be eaten right from the shell.

Try crab meat in dip, soup, salad, scampi, pasta dishes or simply out of the shell with a little lemon.



# **STEP 3: PREPARING**





2. Heat oil in a skillet over medium heat. Form crab mixture into 4 patties. Place patties in skillet, and cook until golden brown, about 5 to 6 minutes on each side.

Picking a crab seems like a lot of work, but you'll get the hang of it and be picking crabs in a few minutes each.

Ingredients (serves 4):

1/8 tsp red pepper flakes

1 tbls minced green onions

1/2 cup crushed buttery

1 tbls butter or olive oil

3 tbls mayonnaise

4 tsp lemon juice

1 tsp dried tarragon

8 ounces crabmeat

round crackers

[1] http://fishcooking.about.com/od/crablobsterrecipes/ss/crab\_picking.html [2] www.ehow.com/how\_5057747\_cook-red-rock-crab.html [3 http://allrecipes.com/Recipe/Best-Ever-Crab-Cakes/Detail.aspx?evt19=1

San Diego UC San Diego

BIOLOGY FACT SHEET



# San Diego seafood profiles

#### Taxonomic description

• Small schooling fish with a silver body and dark spots on its back

ardinops sagax

- Can grow to 16" (41 cm) long, but are regularly seen less than 12" (30 cm)
- One of the 18 species of the herring family found worldwide [1]
- At times as been the most abundant fish species in the California Current [1]

#### Distribution

- Worldwide, found in the subtropical and temperate waters of the Pacific and Indian Oceans and in the Atlantic by South Africa [2]
- Along western North America, found from the Gulf of California to southeastern Alaska [1]

#### Life history

- Can live as long as 14 years old, however, 90% of the population is younger than 6 years old. [1]
- Sardine matures when smaller and by age 1 during years of low total biomass, and when larger and older (≥2 yrs old) in years of high total biomass [1]
- Spawning occurs in schools in the upper 50 m (165 ft) of the water column [1]
- Most spawning occurs between 13°-17° C (55° - 63° F), with shifts northward and lasting for longer periods during warmer conditions
- Peaks in spawning are April August in the north, and January – April in southern California

#### Habitat

• A temperate, coastal pelagic fish (i.e., open water) [1].

- Migratory, traveling in very large schools but are an important prey item for marine life such as birds and larger pelagic fish [1]
- Filter feeders that feed on phytoplankton and zooplankton [2]

#### Reference

 Protasio, C. 2011. Pacific sardine, Sardinops sagax. Status of the Fisheries Report 2011. California Dept. Fish & Wildlife. http://www.dfg.ca.gov/marine/ status/
 Monterey Bay Aquarium, Seafood Watch - Pacific Sardine. www.montereybayaquarium.org/cr/ cr\_seafoodwatch
 Cabrillo Marine Aquarium. 2013. Pacific Sardine. www.cabrillomarineaquarium.org/ exhibits/socal-species-details.asp?id=21

#### Did you know?

Overcrowded classrooms: The Pacific sardine forms schools of up to 10 million fish [3]!



FISHERY FACT SHEET



# San Diego seafood profiles

Sardinops sagax

#### Seasonal availability

cific sardine

- Fishery open year-round [i]Landings fluctuate due to shifting
- Landings fluctuate due to shifting environmental conditions associated with Pacific Decadal Oscillation & changes in sea surface temperature [ii]

#### Managing authority

 NOAA Fisheries Service manages the fishery under the Coastal Pelagic Species Fisheries Management Plan, which was implemented by the Pacific Fishery Management Council (PFMC) [iii]

#### Gear type

- Round haul gear (purse seines, drum seines, & lampara nets) used to encircle schools (iii)
- Seines/nets are dragged through the water column, limiting the potential for disrupting the ocean bottom [ii]

#### Status of the fishery

- NMFS Fish Stock Sustainability Index classifies the stock as a "4" out of 4, reflecting that the stock has known status, is not overfished or subject to overfishing, & maintains a biomass at or above maximum sustainable yield [iv].
- Fishery declined and collapsed from the late 1940's to late 1980's due to several heavilydebated factors. In 1999 after a moratorium, the fishery was deemed "fully recovered" [iii]
- The PFMC sets an overfishing limit, an acceptable biological catch, & an annual catch target [i].

#### Potential ecosystem impacts

- Although fishing efforts may catch non-target species, most are sold for human consumption (i.e. Pacific Mackerel); discarded "bycatch" makes up <1% of landings [ii]</li>
- A significant reduction in the amount of forage fish biomass, such as sardines, can disrupt ecosystem functioning given that they transfer plankton into a food source for higher trophic level organisms [ii]

 Sardine biomass is negatively correlated with that of anchovy, which flourish under "warm regime" Pacific Decadal Oscillation conditions. If sardine stocks are low enough, anchovies may fill the vacant ecological niche [ii].

#### References

[i] Pacific Fishery Management Council. 2012.
 Coastal Pelagic Species: Current Season
 Management.
 [ii] Hislop, K. 2013. Seafood Watch: Pacific Sardin
 <u>Report. Rep. Monterey Bay Aquarium.</u>

(iii) Protasio, C. 2011. Pacific Sardine. Status of the Fisheries 2011. California Dept of Fish & Wildlife. https://nru.Dg.cc.gov/FileHandler.ashx?

DocumentID=65547&inline=true [iv] NOAA National Marine Fisheries Service. 2008 Status of the Fisheries. United States Department of Commerce.

[v] NOAA, National Marine Fisheries Service. 2013. 2nd Quarter 2013 Update. United States Dept of Commerce.

[vi] Lindegren, M., et al. 2013. Climate, fishing & fluctuatinos of sardine and anchovy in the California Current. PNAS . http://www.pnas.org/content/ early/2013/07/05/1305733110.full.pdf

#### Did you know?

The sardine fishery collapse of the 1950's may not have been solely due to overfishing as was long thought, but due to climate change and/or natural long-term fluctuations of fish populations [vi].



#### NUTRITION FACT SHEET



#### San Diego seafood profiles Edible portions

<u>Sardinops sagax</u>

• May be eaten whole or after scaling and gutting the fish.

#### Culinary uses

or cin a

- When buying local, fresh sardines look for bright eyes, shiny skin, firm to the touch and a fresh smell [2,4]
- Good advice: never freeze fresh sardines!
- Can be used in numerous delicious, easy dishes, such as ceviche, fish tacos, salsas, tomato sauces for pasta, smoked sardine pâté, and on pizza
- Simplicity is key! Some easy preparation ideas include [4,5]:
  - marinate in salt, olive oil, & lemon juice; then grill, pan-sear, or broil
  - combine with onions, olives & fennel
  - top with chopped tomato, & rosemary, basil or oregano

#### **Toxicity report**

• No known contaminants.

#### Nutritional information Fresh (3.5 oz) [1]

Nutrition Serving Size 100 gram	
Amount Per Serving	
Calories 125	Calories from Fat 45
	% Daily Values*
Total Fat 5g	8%
Saturated Fat -	
Cholesterol -	
Sodium -	
Total Carbohydrate 0	9 0%
Dietary Fiber -	
Sugars -	
Protein 20g	
Vitamin A -	<ul> <li>Vitamin C -</li> </ul>
Calcium -	<ul> <li>Iron -</li> </ul>
* Percent Daily Values are bo Your daily values may be to your calorie needs.	esed on a 2000 calorie-diet. igher or lower depending on

- Promotes good cardiovascular health- rich in omega-3 fatty acids, vitamin B12, EPA, & DHA, which lower triglyceride & cholesterol levels, and reduce risk of atherioschlerosis [4,5]
- Promotes good bone health- rich in vitamin D,
- which aids uptake of calcium [4,5]
- Is a great, inexpensive source of protein [4]

#### Description of meat

• Smaller sardines have a delicate flavor, while the larger ones have an fuller, oilier taste that is similar to (but milder than) anchovies [4].

#### Seasonal availability

• Available fresh year-round [2,3]

#### Reference

[[1] Fat Secret: All things food and diet. 2013. Fresh sardines. www.fatecret.com/Diary.aspx?
pa=fird&rid=72215
[2]Fish Watch. 2012. US Seafood Facts, National Oceanographic and Atmospheric Administration www.fishwatch.gov/seafood\_profiles/species/sardine/species\_pages/pacific\_sardine.htm.
[3] Protasio, Chelsea. 2011. Pacific Sardine, Sardinops sagax. Status of the Fisheries Report 2008. California Department of Fish and Wildlife. 28 July 2013. <u>http://dfg.ca.gov/serp.html?</u>
q=pacific+sardine&cx=001779225245372747843%3A3y
4rnp6j2ny&cof=FORID%3A10&ie=UTF-8&siteurl=http%3A
%2F%2Fdfg.ca.gov%2F.
[1] The Medd/C Use Intervention of the same search and the same search and

[4] The World's Healthiest Foods. 2013. The George Matelijan Foundation. <www.whfoods.com >
[5] The Super Green List. 2013. Monterey Bay Aquarium Seafood Watch. www.montereybayaquarium.org/cr/ cr\_seafoodwatch/sfw\_health.aspx>

#### Did you know?

Sardine is considered one of the healthiest foods in the world [4]!



# **STEP 1: CLEAN**

#### Tools:

- Cutting Board
- Paring Knife







6.



Photo Credit: frugal-foodie-recipes.com [1]

- 1. SCALE Drag the back of the knife from the tail to head to remove the scales.
- 2. CLEAN Beginning at the anus, make a slit down the entire length of the underside and remove innards, rinsing as needed.
- 3. TRIM Slice off the head and fins.
- 4. BUTTERFLY Create a fillet by opening both sides of the fish.
- 5. DEBONE Starting in the upper body, gently remove the ribs, backbone, and tail from the flesh by pulling upward.
- 6. TIDY Remove any stray bones remaining in the fillet by hand.

San Diego seafood profiles

ardinops sagax

STEP 2: PREPARE

TIP: Sardines are done cooking when they are opaque, browned, and the tip of a knife easily flakes the thickest part.

5

# Appetizer | Grilled Sardines

Adapted from wholeliving.com [2]

#### Ingredients (serves 4):

- 1 lb. fresh sardines (~8 fish), cleaned
- 1 tbsp. + 2 1/2 tsp. extra virgin olive oil
- 3/4 tsp. sea salt

CULINARY INFO SHEET

- 1/4 tsp. pepper, freshly ground
- 6 in baguette, cut into 16 thin slices
- 1 clove of garlic
- Vegetable oil cooking spray
- 1 lemon, sliced into wedges

# Method:

- 1. Coat sardines using 1 tbsp. of oil.
- 2. Season with 1/2 tsp. salt and 1/8 tsp pepper.
- 3. Rub clove of garlic on cut slices of bread and dress with remaining oil, salt, and pepper.
- 4. Coat grill pan with cooking spray and heat to medium-high.
- 5. Grill sardines for 2 mins. per side, or until cooked through.
- 6. Grill bread for 1 min. per side.
- 7. Serve on a platter with bread and lemon wedges.

#### SERVING SUGGESTIONS:

Sardines are best baked, broiled, or grilled\*. \*Sardine skin is fragile. Use a buffer, such as grape leaves, to keep skin intact.

#### OTHER RECIPE (DEAS) Over pasta with tomato sauce; sliced into a dressing; tossed in a salad, tapas; on a sandwich.



Photo Credit: Lara Robby, wholeliving.com [2]

#### Entrée | Broiled Sardines with Lemon and Thyme

#### Adapted from nytimes.com [3]

#### Ingredients (serves 4):

- 12 fresh thyme sprigs + garish
- 1 thinly sliced lemon + wedges
- Pinch of salt and pepper
- 3 tbsp. extra virgin olive oil
- 1 1/2 lbs. sardines (~12 fish), cleaned (may leave head + tail)

#### Method:

University San Diego

- 1. Adjust oven rack 2-4 inches from
- broiler. Place empty pan in oven and heat for 5 mins. 2. Wrap each thyme spring in a lemon slice and stuff one into
- each sardine. Season with salt and pepper, to taste. 3. Remove pan from oven and pour in half of the olive oil. Place
- the sardines in the pan and drizzle with remaining oil.
- 4. Broil sardines for 4-5 minutes, or until cooked through.
- Gently remove sardines with a spatula, pour the pan juices over them, sprinkle with thyme, and serve with lemon wedges.

#### Reference

 d' Arville, June. Frugal Foodie. Available: www.frugal-foodierecipes.com/How-To-Clean-Fish.html
 Martha Stewart Living. Whole Living. Available: www.wholeliving.com/131909/grilled-fresh-sardines
 The New York Times. Available:www.nytimes.com/2010/12/29/ dining/29minirex.html

ad + tail) Photo Credit: nytimes.com [3]

Compiled by: K. Shabaz, A. Batnitzky, Univ. of San Diego; T.S. Talley, California Sea Grant under a grant awarded from Collaborative Research Fisheries Research West

UC San Diego

BIOLOGY FACT SHEET



# San Diego seafood profiles

Gracilaria pacifica

#### Taxonomic description

odo sedwe

- Colored pale red to pinkish [1,2]
- Has a central axis from which up to 14 branches arise, each with 2-3 orders of branching [2]
- Slender branches, 1– 2.5 mm (0.04-0.10") diameter [1]
- Grows to 30-90 cm (1- 3 ft) tall [2]
- Used to be grouped with another species and classified as Gracilaria verrucosa [2]

#### Distribution

• Found from Southern California to Alaska [2]

#### Life history

- Like many seaweeds, it has separate, free-living sporophyte (2n) and gametophyte (1n) stages.
- Each stage looks similar, with the female gametophytes most obvious when

reproductive due to dark bumpy reproductive structures (cystocarps) on branches [2].

#### Habitat

- Found on soft substrates, with fine to coarse texture [4]
- Infrequent, discontinuous distribution on coarse sand or rocks with the ability to form dense beds in some areas [1,4]
- Mostly found in sheltered water from subtidal to high intertidal elevations [1,4]
- Commonly grows in association with a closely related seaweed, Gracilaria lemaneiformis [1]

#### Reference

[1]Abbott, I., G. Hollenberg. 1992. Marine Algae of California. Stanford University Press. 844 pp. (listed as G. verrucosa)

[2] Abbott, I.A., J.N. Norris.1985. Taxonomy of economic seaweeds with reference to some Pacific and Caribbean species. California Sea Grant College Program.

[3] Guiry, M.D. & Guiry, G.M. 2013. AlgaeBase.
World-wide electronic publication, National University of Ireland, Galway. http://www.algaebase.org/search/ species/detail/?species\_id=4965.
[4] Schaeffer, K., K. McGourty, and N. Cosentino-


[4] Schaeffer, K., K. McGourty, and N. Cosentino-Manning (eds.) 2007. Report on the subtidal habitats and associated biological taxa in San Francisco Bay. NOAA Santa Rosa Office.

#### Did you know?

When the complex sugar (polysaccharide) in the cell walls of this and other red algae is boiled, it produces agar, a gelatinous substance used as a food thickener.



FISHERY FACT SHEET



# San Diego seafood profiles

<u> Fracilaria pacifica</u>

#### Seasonal availability

sedwe

0 0 0

- Available May November
- Takes a few months to create a harvestable mass [i]

#### Managing authority

- Growing methods & product are regulated by federal, state & local agencies (e.g., Army Corps of Engineers (lead), NOAA, U.S. Fish & Wildlife Service, US. Dept of Agriculture, Food & Drug Administration, County Dept of Public Health).
- California Aquaculture Association promotes sustainable commercial production of plants and animals by conserving California's land & water.

#### Gear type

• Grown in onshore tanks containing seawater & exposed to natural sunlight [i]

•In Hawai'i, a related species is grown in baskets at the surface of fish ponds where it can utilize excess nutrients [ii].

#### Status of the fishery

- G. pacifica is native to this coast and it not currently under any threat of decline.
- Abundant enough to form beds in some parts of its range, especially in response to nutrient addition.

#### Potential ecosystem impacts

- •Aquaculture reduces the pressure on local natural populations and limits the need for imported seafood.
- •No direct ecosystem effects of the gear except for the loss of upland habitat to make room for the tanks.

•Farming of this seaweed, as with most, improves water quality through the removal of nutrients.

#### eferences

[i] Carlsbad Aquafarm. Prod. Brian Robles and Cindy Kendrick. Green-Scene, 2013. YouTube.
[ii] Glenn, EP, et al. 1998. A sustainable culture system for Gracilaria parvispora (Rhodophyta) using sporelings, reef growout and floating cages in Hawaii. Aquaculture 165: 221-232

[iii] Schaeffer, K., K. McGourty, and N. Cosentino-Manning (eds.) 2007. Report on the subtidal habitats and associated biological taxa in San Francisco Bay. NOAA Santa Rosa Office.

[iv]Factolex. 2013 Gracilaria. http:// en.factolex.com/Gracilaria:algae\_red

#### Did you know?

Many other members of this genus, *Gracilaria*, are also collected and farmed for food and use as thickeners, especially in developing countries [iv].



NUTRITION RACT SHEET

# San Diego seafood profiles

#### **Edible portions**

• Whole seaweed is eaten

#### Culinary uses

- Can be stored up to three days in a refrigerator in a covered container (do not place in water)
- Dipping the seaweed into boiling water for approximately ten seconds diminishes saltiness and brightens color, but reduces crispiness [2]
  Is great marinated, added to salads, sandwiches or pastas, or in any dish as a substitute for lettuce.
- Examples of dishes include seaweed and cucumber salad (with feta cheese and lemon) and healthy wraps with seaweed wrapped around rice, seafood or other meats.

#### Description of seaweed

- Crispy texture with a slightly salty taste
- When fresh, the seaweed has a bright red color, however changes to dark green once cooked [1]

#### Nutritional information

Considered a "superfood" because it is high in important trace minerals, and potassium, iron, calcium, magnesium and iodine [1]

Samina Sima, 1	(00 2 0) freeh
•	(80g or 2.8oz), fresh
Calories (kcal):	24
Protein (g):	1
Carbohydrate (g):	5
Total Dietary Fiber (g):	0
Total Fat (g):	0
Vitamin A (%):	13
Vitamins C, E (%):	0
Thiamin (mg):	0.02
Riboflavin (mg):	0.14
Niacin (mg):	0.08
Folate (mcg):	2.40
Vitamin B-6 (mg):	0.00
Vitamin B-12 (µg):	0.00
Calcium (mg):	472
lron (mg):	6
Magnesium (mg):	96
Phosphorus (mg):	17
Zinc (mg):	0
Potassium (mg):	34
Sodium (ma):	60

Percent Daily Values are based on a 2000 calorie diet. [3]

#### **Toxicity report**

• There are no known contaminants

#### Seasonal availability

 Available farm fresh in San Diego May – November.

#### References

[1] Ho, Emily. "Recipe: Red Ogo Seaweed Recipes." theKitchn. Apartment Therapy, 06 Aug 2008. Web. 13 Aug 2013. <<u>http://www.thekitchn.com/la-farmers-</u>market-report-seawe-58761>.
[2] "Red Ogo Seaweed Information and Facts." Specialty Produce. Specialty Produce, 03 Sep 2011. Web. 13 Aug 2013. <<u>http://</u> www.specialtyproduce.com/index.php?item=195>.
[3] Hawai'l Foods: Nutrition with Aloha. 2013. "Seaweed, Ogo". University of Hawari'l at Manoa, College of Tropical Agriculture and Human Resources.

http://hawaiitoods.hawaii id=128110&sid=0

[4] Specialty produce. 2013. Red ogo seaweed. http:// www.specialtyproduce.com/index.php?item=195

#### Did you know?

Eat with the fishes?! Red ogo seaweeds are not only popular with humans, they are also used for aquarium-fish food [4].



Compiled by: K. Shabaz, A. Batnitzky, Univ. of San Diego; T.S. Talley, California Sea Grant under a grant awarded from Collaborative Research Fisheries Research West

# **STEP 1: CLEAN**

#### Tools:

- FRESH
- Cold water

#### DRIED

- Newspaper OR oven
- Warm water

#### Method:

- 1. FRESH If not using immediately, store seaweed covered in the refrigerator for up to 5 days. Only rinse under fresh, cold water immediately before use.
- 2. DRIED To preserve fresh seaweed for long-term use, dry seaweed on newspaper in a sunny spot or place it in a warm oven for a few hours. When ready to use, submerge dried seaweed in warm water for a few minutes, until tender.

San Diego seafood profiles .

Fracilaria pacifica

**CULINARY INFO SHEET** 

# **STEP 2: PREPARE**

# Appetizer | Red Ogo Seaweed Slaw \_ Entrée | Red Ogo and Tofu Salad

Adapted from sippitysup.com [1]

#### Ingredients (serves 4):

#### Dressing

- 2 tsp. sugar
- 1 tsp. crushed red pepper flakes
- 1/4 c. cilantro, chopped
- 2 tbsp. back sesame seeds 1 tbsp. ginger, peeled and grated
- 2 tbsp. olive oil
- 1 tbsp. fish sauce

odo sedwe

1 lime, juice only

#### Base

- 2 c. red ogo, chopped
- 1/2 c. chinese red cabbage, shredded
- 1/2 c. carrots, shredded
- 1/2 c. red bell pepper, thinly sliced
- 1/2 c. shitake mushrooms, thinly sliced
- 3 scallions, thinly sliced
- (Optional) red chili peppers
- (Optional) 1 c. arame seaweed

#### Method:

- 1. In a bowl, combine ingredients for the dressing. In a larger serving bowl, combine ingredients for the base.
- 2. Mix dressing with base and serve immediately. If desired, top with arame.

Red ogo may be eaten raw or boiled for 10 seconds to diminish saltiness, reduce crispness, and brighten color.

#### **OTHER RECIPE IDEAS:**

Tofu poke; seafood salad with ogo; garnish for fish; ogo tossed with fruit.

Adapted from thekitchn.com [2]

#### Ingredients (serves 4):

#### Dressing

- 2 tbsp. rice vinegar
- 1 tbsp. sesame oil
- 1 1/2 tsp. honey/agave
- 1 in. ginger, grated
- (Optional) Soy sauce/tamari/ liquid amino acids

#### Base

- 1 c. red ogo, torn or chopped
- 1 c. (~2 small Japanese/ Persian) cucumbers, sliced
- 6 oz. firm tofu, cubed
- Garnish
  - Chives, chopped Black sesame seeds

#### Method:

- 1. In a bowl, combine sesame oil, rice vinegar, honey and ginger.
- 2. Add seaweed, cucumbers and tofu and mix by tossing.
- 3. If additional salt desired, add soy sauce.
- 4. Serve immediately with a garnish of chives and sesame seeds.

[1] Greg, H. 2010. Notes from the Kona Coast: Ogo Slaw. www.sippitysup.com/notes-from-the-kona-coast-ogo-slaw/ [2] Ho, E. 2008. Red Ogo Seaweed Salad. theKitchn. www.thekitchn.com/la-farmers-market-report-seawe-58761

thekitchn.com [3]




Photo: Carlsbad Aguafai



Photo Credit: sippitysup.com [2]

Strongylocentrotus franciscanus EACT SHEET

Urch



# San Diego seafood profiles

#### Taxonomic description

- An echinoderm, in the marine invertebrate group along with sea stars, brittle stars, and sea cucumbers.
- This largest species of sea urchin can grow to be 18 cm (7") diameter with spine lengths of 8 cm (3") [1].
- Recognizable by its dark red almost black body color and large spines.

#### Distribution

• Found on the west coast of North America as far south as the tip of Baja California, Mexico [2,3]

#### Life history

• Spawns year round and peaks June – November in San Diego [3].

- When eggs are fertilized they develop into free-swimming larvae for 6-8 weeks until they settle to the sea floor and become juveniles [1]
- Larval and juvenile growth rates depend on water temperature.
- Can live 200 years [4] but most don't

#### Habitat

- Lives from lower rocky intertidal to depths of 160 m (525 ft).
- Major food source is kelps, so is common in kelp forests
- In San Diego, main predators include spiny lobster & California sheephead
   [2]; north of Pt. Conception main predator is the sea otter.
- Sensitive to water temperature changes as well as low salinity.

 Sea urchin feeding removes giant kelp so it can structure the whole forest ecosystem.

#### References

[1]Red Sea Urchins, Mesocentrotus franciscanus ~ MarineBio.org." MarineBio Conservation Society. Web. July 8, 2013. <<u>http://</u> marinebio.org/species.asp?id=45>. Last update: 1/14/2013

[2]Tegner, M. J., P. K. Dayton. 1981. Population structure, recruitment & mortality of two sea urchins (Strongylocentrotus franciscanus and S. purpuratus) in a kelp forest. Mar Ecol Prog Ser 5: 255-268.

[3]Kato, S, S.C. Schroeter. 1985. Biology of the Red Sea Urchin, Strongylocentrotus franciscanus, and Its Fishery. California. Marine Fisheries Review 43: 1-20. http://spo.nmfs.noaa.gov/ mfr473/mfr4731.pdf

 [4] Ebert, T. 2003. Red sea urchins found to live up to 200 yrs. Science Daily <u>www.sciencedaily.com/releases/</u> 2003/11/031106051646.htm

#### Did you know?

Among their spines, urchins have two other types of arms: suctioning tube feet and claw-like pedicellaria used to grab food, move and clean themselves. Look closely!



# a urchi **FISHERY** FACT SHEET



# San Diego seafood profiles

Strongylocentrotus franciscanus

#### Seasonal availability

• In California, available year-round with reduced effort Mon-Thurs from April-Oct[1]

#### Managing authority

- California Department of Fish & Wildlife regulates the fishery
- California Sea Urchin Commission represents interests of California's sea urchin divers; operates under state law to ensure environmental, economic and social sustainability of the fishery.

#### Gear type

- · Fishers use hookah lines for diving to depths of 12-33 m (40-110 ft)
- Collected by hand from crevices using a rake and placed in a collection basket
- In So. California, red sea urchins must have a minimum test diameter of 3.25" (8.2 cm)

# Status of the fishery

- Little sustainability concern for local stocks at current level of exploitation & productivity
- Current efforts partner scientists & local fishers to expand monitoring & attain a "profitable, sustainable, locally managed fishery"[3]
- In 1987, after a 1970's State control effort that left~75% of urchin population depleted in California[2], the industry initiated a moratorium on the fishery, including limited entry, seasonal closures & minimum size limits.
- Despite there being only 18 urchin divers in San Diego with an average age of over 50yr, no new dive permits can be issued at this time

#### Potential ecosystem impacts

Minimal impacts when the management strategy considers: (a) amount of sea urchin relative to kelp biomass. E.g., the local fishery may limit population booms that form sea urchin barrens, areas where all of the kelp has been eaten. (b) the harvest of only high quality ("fat") sea urchins (≤50% of total),

which leaves plenty behind to function in the ecosystem and "fatten up".

• In areas with limited rocky substrate, juvenile urchins may depend on the spines of larger, adult urchins for shelter [4] so high harvest rates may affect sea urchin recruitment in these conditions.

[1] California Fisheries Fund . 2009. California Sea Urchin. California Fisheries Atlas .California Fisheries Fund. http://californiafisheriesfund.org/ <u>reso\_atlas\_urch.html</u> azine.com/San-Diego-Magazine/ ne-2012/The-Urchin-King/ [3] California Ocean Protection Council. Nov 2008. The San Diego Sea Urchin Project. <u>www.opc.ca.gov/</u> bmaster/ftp/project\_pages/CA\_Fisheries/ SDWA Final Report NoAppendices.pdf associations in sea urchins Strongylocentrotus franciscanus and S. droebachiensis: Is nutrition [5] Halmay, Pete. "San Diego Sea Urchin Fishery." Personal interview. 12 July 2013.

#### Did you know?

The California sea urchin fishery began in 1970 and most were exported to Japan until ca. 2000, when the Japanese economic bubble burst and sea urchins became popular in domestic markets



# Strongylocentrotus franciscanus



#### Uni appetizer at Baci Ristorante, <u>www.sandiegobaci.com</u>; Photo: Kristen Goodrich

# San Diego seafood profiles

NUTRITION FACT SHEET

#### **Edible portions**

- The gonads of both male and female red urchins are a culinary delicacy, known as either "roe,""uni" or "ricci del mar."
- Gonad quality is ranked on the size, color, texture, taste, and firmness [1]

#### **Description of meat**

• Roe, or uni, has smooth, buttery texture with a sweet, complex taste

#### Culinary uses

- Local sea urchin is mostly available live or fresh.
- Cleaning and cracking the test (the shell) is manageable. Instructions can be found in multiple online resources (e.g., [4])
- Sea urchin can prepared many ways: Freshly cracked & eaten from the test, as sushi, like caviar on pasta, rice, seafood, crackers & cheese, as a flavor enhancer in soups, custards, and pasta dishes[2]

#### Nutritional information Sea urchin raw (3.5 oz) [2,3]

#### Nutrition Facts

Calories 120	Calories f	rom Fat 43.2
	*	Daily Values'
Total Fat 4.8g		7%
Saturated Fat 0.6	3g	3%
Cholesterol 290m	9	97%
Sodium 220mg	-	9%
Total Carbohydra	te 3.3g	1%
Dietary Fiber 0g		0%
Sugars 0g		
Protein 16g		
Vitamin A -	Vitamin	C-
Calcium -	Iron -	

#### Omega 3 fatty acids 1.83 grams Zinc 17.00 ppm

#### **Toxicity report**

No known toxins

#### Seasonal availability

Year round

 Leet, W.S., C.M. Dewees, R. Klingbeil,
 E.J.Larson, eds. 2001. California's Living Marine Resources: A Status Report. California Dept of Fish and Wildlife. www.dfg.ca.gov/marine/status/ status2001.asp (sea urchin). <a href="http://www.fatsecret.com/diary.aspx?">www.fatsecret.com/diary.aspx?</a> pa=fjrd&rid=1948231 [3] Pacific Urchin Harvesters Association. 2013. Sea Urchin Nutritional Information. <u>http://</u> puha.org/assets/sea-urchin-nutritionalinformation.asp>. [4] Taste with the eyes. 2013. www.tastewiththeeyes.com/2013/03/do-you-knowhow-to-clean-a-sea-urchin/

#### Did you know?

Fishermen can predict the quality of sea urchins by "reading the bottom", or assessing habitat conditions such as food supply, water movement, replenishment of sea urchins.




Compiled by: K. Shabaz, A. Batnitzky, Univ. of San Diego; T.S. Talley, California Sea Grant under a grant awarded from Collaborative Research Fisheries Research West

#### STEP 1: CLEAN

#### Tools:

CULINARY INFO SHEET

- Rubber Gloves
- Cutting Board
- Kitchen Shears
- Spoon







#### Method:

Photo Credit: tastewiththeeyes.com [1]

- 1. **POSITION** Using gloves, place the sea urchin on a cutting board with the hole facing you.
- 2. OPEN Insert kitchen shears into the hole and cut in a shallow circle large enough to fit your spoon.
- 3. **SEPARATE** Drain the liquid and organs from the hole.
- 4. COLLECT Use a spoon to remove the roe (uni) intact.
- 5. CLEAN Gently rinse the uni under cold water, then drain.

San Diego seafood profiles

Strongylocentrotus franciscanus

# **STEP 2: PREPARE**

# Appetizer | Uni Bruschetta

Adapted from Pacific Urchin Harvesters Association [2]

#### Ingredients (serves 4):

**Urch** 

- 1/4 yellow onion, minced
- 1/2 tbsp. dry sherry\*
- \*Non-alcoholic substitution: orange juice
- 1/2 tbsp. fresh lemon juice
- 1/2 tbsp. cilantro, chopped
- 1 tbsp. extra virgin olive oil
- 2 sea urchin (~10 pieces of uni)
- Pinch of salt and pepper
- 12 slices of baguette
- Method:
- 1. In a bowl, combine the minced onion, sherry, lemon juice, cilantro, & 1 tbsp. of olive oil.
- 2. Gently toss the uni in the mixture, adding salt & pepper to taste.
- 3. While mixture is marinating, brush the bread slices with remaining olive oil and grill over medium heat until both sides are golden.
- 4. Slice the toast, top with uni mixture and serve.

#### SERVING SUGGESTIONS

Uni is best eaten raw, sautéed, or baked.

With soy sauce/lemon over rice; ceviche; risotto; mousse; chowder. Many dishes may be served using the urchin shell as a bowl.



Photo Credit: Flickr | iheartyummy.blogspot.com [3]

# Adapted from Pacific Urchin Harvesters Association [2]

Entrée | Uni Pasta

- Ingredients (serves 4):2 tbsp. extra virgin olive oil
- 1-2 cloves of garlic, crushed
- Pinch of chili pepper
- 3/4 lb. spaghetti or linguine
- 3/4 lb. spagnelli or linguine
   1 sea urchin
- I sea urchin
  Pinch of salt
- 2 tbsp. parsley, minced



Photo Credit: Flickr | Casa dell'Albero [4]

#### Method:

- 1. In a pot, bring water to a boil.
- Heat olive oil in a pan and sauté garlic with chili pepper until light golden color.
- 3. Place pasta in pot and cook according to package directions.
- As pasta is cooking, mix uni with garlic mixture and sauté for 7-8 minutes, adding salt to taste.
- 5. Drain the pasta and mix well with uni-garlic mixture.
- 6. Sprinkle with parsley and serve immediately.



 Lynn, Lori Taste With the Eyes. Available: www.tastewiththeeyes.com/ 2013/03/do-you-know-how-to-clean-a-sea-urchin/
 PUHA. Pacific Urchin Harvesters Association. Available: www.puha.org/ assets/sea-urchin-recipes.asp
 Iheartyummy. Available: iheartyummy.blogspot.com/2013/03/sea-urchinbruschetta-uni-toast.html
 Casa dell' Albero. Available: www.flickr.com/photos/casadellalbero/ 32



# San Diego seafood profiles

#### Taxonomic description

- Also known as black cod, butterfish.
- In the family Anoplopomatidae.
- Superficially resembles members of the cod family (Gadidae) but is not related.
- Long; dark gray to black on upper half of body, lighter gray on the lower half[ 1].
- Has separate dorsal fins; these are used to tell it apart from its relative skilfish[1]
- Can grow up to 1 m (3 ft) and weigh up to 25 kg (55 lb).

#### Distribution

- Found along the northeastern Pacific Ocean from northern Mexico to Alaska [1]
- Most commonly found in Alaska
- There are two populations in eastern Pacific, Northern and Southern [2]
- Also found in the western north Pacific.

# Life history

- Long-lived species with 40 yr old fish commonly caught
- Some known to live 90 years or more [2]
- Reproduces March April in Alaska; January – March in California to British Columbia [2]
- Spawning and early egg development occurs in deeper water
- Hatched larvae swim to surface waters to feed on small zooplankton
- Juveniles remain inshore until age 2 and begin to migrate to deeper water
- Fully mature around ages 5-7 yr [1,3]

#### Habitat

- Lives on the ocean bottom at depths 200 m (650) feet and deeper.
- Some found down to 3000 m (9800 ft)[2]
- Smaller juvenile fish live near the surface close to the coast.

- Generally found associated with soft substrates on the seafloor
- Feed on a variety of different organisms such as small invertebrates, fish, squid, and even jellyfish.
- Diet depends on multiple factors like life stage, location, season and year [1]

#### References

[1] ADGF. Alaska Department of Fish and Game - Sablefish - Available: <u>http://</u> www.adfg.alaska.gov/index.cfm? adfg=sablefish.main
[2] NOAA Fish Watch. Fish Watch and Seafood Profiles - Sablefish - Available: <u>http://www.fishwatch.gov/seafood\_profiles/</u> species/cod/species\_pages/sablefish.htm
[3] California Dept. Fish & Wildlife, Status of the fishery - Sablefish - Available: <u>http://</u> www.dfg.ca.gov/marine/status/

UC San Diego

33

#### Did you know?

Although commonly called "black cod", this fish is not related to cod family, it is one of only two species in its own family.

#### FISHERY FACT SHEET



# San Diego seafood profiles

Anopoploma fimbria

#### Seasonal availability

00

• Year-round with lower catch limits during the winter months (spawning season) [i]

#### Managing authority

- Managed jointly by the California Dept of Fish & Wildlife, NOAA Fisheries and the Pacific Fisheries Management Council [iv,v]
- Covered under the Pacific Coast Groundfish Fishery Management Plan, which defines coast-wide catch limits for fishing groups & gear types, daily trip limits, individual fishing quotas, & observer coverage amounts [ii, iv]

#### Gear type

- Primarily fixed gear (baited longlines & baited traps) [ii, iv], where traps are submerged ~0.5 mile deep and emptied after 3-4 days [iii]
- Occasionally bottom trawls [iv], which are used for various deepwater species [ii]

#### Status of the fishery

- NMFS Fish Stock Sustainability Index classifies the stock as a "4" out of 4, reflecting that the stock has known status, is not overfished or subject to overfishing, and maintains a biomass at or above maximum sustainable yield. [ii]
- Classified as a "Good Alternative" by Monterey Bay Aquarium's "Fish Watch" (would be "Best Choice" if ranked using only fixed gear, not trawling) [vi]

#### Potential ecosystem impacts

- Impact of commercial fishing efforts on sablefish habitat are minimal & temporary [ii]
- Bottom trawls often catch unintended species, however many of these are collected for human consumption [ii]
- Bycatch is reduced across all gear types through catch reporting per the West Coast Groundfish Trawl Catch Share Program,

which requires a certified observer at all times on trawl vessels & part-time on fixed gear operations [ii].

#### References

[i] Stewart, I.J., J.T. Thorson, C. Wetzel. 2011. Status of the U.S. Sablefish Resource in 2011. National Marine Fisheries Service, NOAA. 29 July 2013. www.pcouncil.org/wpcontent/uploads/Sablefish\_2011\_Assessment.pdf>.
[ii] NOAA. 2013. Sablefish. FishWatch: U.S. Seafood Facts. NOAA, n.d. 29 July 2013. www.fishwatch.gov/ seafood\_profiles/species/cod/species\_pages/ sablefish.htm; www.fishwatch.gov/features/ meet phil\_harris.black\_cod\_fisherman.htm
[iii] "About Philip Harris." Sea Nag. Blogger, Aug. 2011. Web. 29 July 2013.
[iv] McKnight, C. and R. Leos. 2008. Sablefish, Anoplopoma fimbria. 2008 Status of the Fisheries. California Dept of Fish & Wildlife, Web. 26 July 2013.
[v] NMFS. 2008. 2008 Status of the Fisheries. National Marine Fisheries Service, NOAA. 26 July 2013.
www.nmfs.noaa.gov/sfa/statusoffisheries/2008/ StatusFisheries\_2008.pdf

[vi] Monterey Bay Aquarium. Seafood Watch: West Coast Consumer Guide Fall/Winter 2013. Print.

#### Did you know?

While only recently gaining popularity, U.S. and Canadian fishermen have been harvesting this sablefish since the late 1800's [ii]



# NUTRITION FACT SHEET nopoploma fimbria



# San Diego seafood profiles

#### **Edible portions**

- Also known as black cod or butterfish
- Sold headed and gutted, as fillets or steaks

#### **Description of meat**

- Commonly known as the "butterfish" because of its rich, mild flavor and velvety texture [2,3]
- Meat consists of large, delicate flakes that melt in your mouth

#### Culinary uses

- To fillet, check out eHow food (www.eHow.com) [4]
- Common preparations include baked, broiled. grilled, sautéed, smoked, steamed, sushi
- The fat makes it difficult to overcook the fish
- Key Preparation Note: Has large pin bones that run along the center of the fish, so make sure to remove these before preparing
- Some popular recipes include miso-glazed black cod, black cod in tomato stew, olive oil poached black cod with lemons and capers, pan-roasted fish with Thai curry sauce, glazed

Did you know?

cod with asparagus and mushrooms, and Miso seafood stew [5]

#### Nutritional information

• Cooked dry heat, 1/2 fillet (5.3 oz) [1]

Nutrition Facts	
Amount Per Serving	
Calories 377 Calories from Fat 26	7
% Daily Value	e*
Total Fat 30g 461	16
Saturated Fat 6g 315	6
Trans Fat	_
Cholesterol 95mg 325	6
Sodium 109mg 51	Χ.
Total Carbohydrate 0g 01	%
Dietary Fiber 0g 01	%
Sugars 0g	
Protein 26g	
Vitamin A 10% • Vitamin C 01	%
Calcium 7% Iron 145	6
"Percent Daily Values are based on a 2,000 calorie diet. Your daily values may be higher or lower depending on your calorie needs.	
NutritionData.com	]

#### **Toxicity report**

• There are no known contaminants

#### Seasonal availability

• Available year-round in San Diego

[1] SELF nutrition data. 2013. "Fish, sablefish, cooked, dry heat". http://nutritiondata.self.com/ facts/finfish-and-shellfish-products/4230/2 [2] "Sablefish." FishWatch: U.S. Seafood Facts. National Oceanic and Atmospheric Administration, 20 May 2013. Web. 10 Aug 2013. www.fishwatch.gov/seafood\_profiles/species/cod/ species\_pages/sablefish.htm
[3] "Sablefish." Seafood Watch. Monterey Bay Aquarium, n.d. Web. 10 Aug 2013. www.montereybayaquarium.org/cr/seafoodwatch/ web/sfw\_factsheet.aspx?gid=48 [4] eHow food. 2013. How to fillet sablefish. www.ehow.com/how\_8652544\_fillet-sablefish.html [5] "Black Cod Sablefish Recipes." Yummly. www.yummly.com/recipes/black-cod-sablefish [6] Wikipedia. 2013. http://en.wikipedia.org/wiki/ <u>Sablefish</u>

Sablefish was an ingredient in the "Larry David Sandwich" in an episode of the HBO comedy series Curb Your Enthusiasm (Season 5, Episode 1) [6]



# **CULINARY INFO SHEET**

noplopoma fimbria

# **STEP 1: CLEAN**

#### Tools:

- Cutting Board
- Sharp Knife
- Fork OR Pair of Tweezers

#### Method [1]:

- 1. CLEAN Rinse fish under cold water.
- 2. TRIM Use a knife to remove the head from the gills forward.
- 3. CUT Hold the tail and cut just above the fish's ribs, down the length of the fish.
- 4. BUTTERFLY Open both sides of the fish to make a fillet.
- 5. DEBONE Use a fork or pair of tweezers to remove remaining bones\*. \*Look closely, sablefish have small pin bones!
- 6. SCALE Use a knife to slice away the skin from the fillet, removing as little meat as possible\*.

\*If desired, skip this step and leave skin intact.

San Diego seafood profiles -

**STEP 2: PREPARE** 

TIP: For a richer flavor, fillets may be marinated for up to 3 days prior to serving.

Photo Credit: Kathryn Hill; thekitchn.com [2]

# Entrée | Olive Oil Poached Sablefish with Citrus and Thyme

Adapted from gildedfork.com [3]

#### Ingredients (serves 4):

- 2 lbs. sablefish fillets (~4 fillets)
- 3 tsp. sea salt
- 1/2 tsp. black pepper
- 2 large lemons, thinly sliced
- 1/4 c. fresh thyme
- 1/2 c. almonds, roughly chopped
- 2 c. extra virgin olive oil

#### Method:

- 1. Preheat oven to 350° F.
- 2. Season fish with salt and pepper and allow to marinate for a few minutes at room temperature.
- 3. Place the slices from one lemon in an 8-inch glass baking dish and sprinkle with 1/8 cup fresh thyme. Place the fillets on top.
- 4. Cover fillets with remaining lemon slices, 1/8 cup fresh thyme, almonds and olive oil. Cook for 1 hour to 1 hour 15 mins.
- 5. Serve fillets with top layer of lemons and a drizzle of poaching oil.

Sablefish is best served raw, grilled, pan roasted, smoked, or poached.

Curried sablefish; faux-nagi; sablefish poached in cream sauce; escabeche; sablefish broiled with teriyaki sauce; herb crusted sablefish.



Photo Credit: Mark Tafoya; gildedfork.com [3]

# Entrée | Miso Glazed Sablefish

Adapted from thekitchn.com [4]

# Ingredients (serves 4):

- 2 lbs. sablefish (~4 fillets)
- 1/2 c. sugar
- 1 c. miso, preferably dark
- 1/2 c. mirin, sake or white wine\* \*Non-alcoholic substitution: 1/4 c. sugar dissolved in 1/4 c. vinegar

#### Method:

University | San Diego

- 2. In a small saucepan over low heat, warm sugar, miso and mirin to a near boil, stirring to blend.
- 3. Place fillets in a skillet or baking dish. Pour half mixture on top.
- 4. Broil fillets for ~10 minutes, until sauce is brown and bubbling.
- 5. Continue to broil ~3 minutes more, or until cooked through.

TIP: Sablefish is done cooking when it is opaque and the thickest part flakes easily with the tip of a knife.

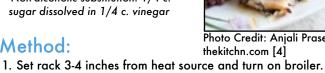
> [3] Di Capua, Sandra. 2013. Sablefish Recipe. Gilded Fork www.gildedfork.com/olive-oil-poached-fish/ [4] Hill, Kathryn. 2010. Sablefish Recipe. theKitchn www.thekitchn.com/recipe-nobu-miso-marinated-black-cod-117238 36

Compiled by: A. Utter & T.S. Talley, California Sea Grant; A. Batnitzky, Univ. of San Diego under a grant awarded from Collaborative Research Fisheries Research West

UC San Diego

Photo Credit: Anjali Prasertong; thekitchn.com [4]







# San Diego seafood profiles

#### Taxonomic description

- Largest species of croaker (family: Sciaenidae)
- Emit croaking sounds by hitting the abdominal muscle against the swim bladder [2].
- Large, mobile fish with average size of 9 kg (20 lbs) and just over 1 m (3 ft), but the largest recorded in California was 42 kg (93 lbs) and 1.5 m (5 ft) long [1,2]
- Blue to gray in color on the back, with a silver belly; Juveniles have dark vertical stripes on their back.

#### Distribution

- Ranges from Magdalena Bay, Baja California, Mexico to the San Francisco area, and in the northern Gulf of California [1,2].
- During the strong El Niño of 1957-1959 (i.e., warm waters), it was found as far north as Juneau, Alaska [2]
- The center of the population seems to be off central Baja California [2].

#### Life history

- Spawning usually occurs from April to August with a peak in late spring early summer [1].
- Broadcast spawns: releases gametes in the water for fertilization. Release is usually at night to reduce predation on the eggs, which are the largest (1.3 mm or 0.5" diameter) of any croaker on the west coast I [1,2].
- Age of maturity is uncertain, but all have probably spawned at least once by age 6 (81 cm or 32' long) and can live to 20 yrs [2].

#### Habitat

- Newly hatched seabass inhabit open, shallow coastal waters (4-8 m or 12-30 ft deep) sometimes hanging out in drifting seaweed.
- Juveniles (ages 1-3 yr) may move into protected bays where they use eelgrass beds for cover and feeding grounds; older juveniles are found near piers and jetties with kelp beds nearby.
- Adults use many habitats: rocky reefs, kelp beds, offshore banks or the open ocean. [1]

- Found in schools or as solitary individuals
- Adults prey on Pacific mackerel, Pacific anchovies, Pacific herring, Pacific sardines, market squid and pelagic red crabs. [1,2]
- A mix of human activities (pollution, overfishing and habitat destruction) and natural environmental conditions contributed to the long term decline of this species but spawning in captivity and release of seabass has enhanced populations [1].

#### References

 Crooke, S., A. Louie. 2006. White Seabass. Status of the Fisheries Report. California Dept. Fish & Wildlife, Available: http://www.dfg.ca.gov/marine/status/
 Seafood Watch. 2013. White Seabass. Monterey Bay Aquarium. Available: http://www.montereybayaquarium.org/ cr/cr\_seafoodwatch

#### Did you know?

White seabass is not a seabass, it is a member of the Croaker family so named because the males make croaking noises [2].



FISHERY FACT SHEET

# San Diego seafood profiles

#### Seasonal availability

vhite seabas

• June–March if the optimum yield remains below 1.2 million lbs for the season

tractoscion nobilis

#### Managing authority

- The Fish & Game Commission partners stakeholders, evaluates stocks, & determines regulations.
- In 2002, the Commission adopted the White Seabass Fishery Management Plan, part of the State Finfish Management Project, requiring annual stock assessment, report & stakeholder meeting. [i,v]
- California Department of Fish & Wildlife enforces regulations, maintains catch records and monitors stocks.

#### Gear type

- Most drift gillnets, some hook-and-line.
- Gear regulations limit bycatch of non-target species & damage to environment (e.g., set

gillnets were banned in state waters in 1994) [ii, v].

#### Status of the fishery

- Stocks are recovering off our coast after declines in the mid to late 1900s [i]
- Through Hubbs-Sea World Research Institute in Carlsbad, the Ocean Resources Enhancement & Hatchery Program provides juveniles to 13 grow-out facilities, which release the fish to replenish wild stocks.
- Relatively resilient to fishing pressure given young maturity age, high fecundity, & a fishing season sensitive to breeding season when fish aggregates to spawn
- The 2009-2010 White Seabass Fishery Management Plan Annual Assessment reported no overfishing [iii].
- Monterey Bay Aquarium's "Fish Watch" classification of "Best Choice" when caught by hook-and-line and "Good Alternative" when caught via gillnets [iv]

#### Potential ecosystem impacts

- Hook-and-line & drift gillnets don't contact the seafloor, but weighted set gillnets can damage seafloor.
- Bycatch of non-target species is minimal due to gear regulations.

#### References

[i] Dept of Fish and Game. 2002. Final White Seabass Fishery Management Plan. State of Califonia,.
[ii] "White Seabass." State Finfish Management Project. California Department of Fish and Wildlife, 2013.
[iii] Dept of Fish and Game. 2011. White Seabass Fishery Management Plan 2009-2010 Annual Review.
[iv] Seafod Watch. 2013. "White Seabass." Monterey Bay Aquerium. www.montereybayaquarium.org/cr/ cr\_seafoodwatch

[v] Crooke, S., ALouie. 2006. White Seabass. Status of the Fisheries Report. California Dept. Fish & Wildlife, www.dfg.ca.gov/marine/status/

[vi] Hubbs Sea Sea World Research Inst. 2013. http:// www.hswri.org/Save Your White Seabass Heads.php

#### Did you know?

Since 1986, over 1.5 million juvenile white seabass have been released along our coast to enhance natural populations. Hubbs-Sea World Research Institute asks fishers to save their seabass heads which, if part of the program, contain a microchip used to track the fish [vi].



Atractoscion nobilis

NUTRITION

vhite seabas



# San Diego seafood profiles

#### **Edible portions**

• Sold fresh as steaks, fillets, or whole

#### Culinary uses

- To prepare fresh filets for cooking, cut the fillet down the middle and trim off the dark "blood line" [e.g., 5]
- May be kept frozen
- Typical cooking methods include grill, sear, bake, broil, or sauté, may also be steamed or poached but is firm enough where these methods aren't necessary.
- Simple recipes are best for this delicious fish- sear skin-on with olive or grapeseed oil and lemon [5].
- Other recipe ideas include: white seabass with orange-fennel relish, miso-glazed with asparagus, Cuban style, and prepared with confetti vegetables with lemon-butter [4]
- Also great cold as a salad topper: slowly simmer the fish in olive oil and then wait until it cools and top salad.

#### Nutritional information

Mixed species, raw (4.5 oz) [1]

Calories from Fat 23 % Daily Value
% Daily Value
4%
3%
18%
4%
g 0%
0%
Vitamin C 0%
Iron 2%

# Description of meat

- Low-fat fish with a mild flavor
- Known for its firm, meaty texture
- Meat has thick, large, white flakes

#### **Toxicity report**

• No known contaminants, voted "Best Choice" by Monterey Bay Aquarium [3]

#### Seasonal availability

• Available in San Diego June-March [2]

Know What You Eat. USDA SR-21, http:// nutritiondata.self.com/facts/finfish-and-shellfish-products/ <u>4117/2</u>>. Department of Fish and Wildlife. <u>https://nrm.dfg.ca.gov/</u> FileHandler.ashx?DocumentID=34417&inline=true [3] "White Seabass." Seafood Watch. Monterey Bay Aquarium, n.d. Web. 10 Aug 2013. .<u>montereybayaquarium.org/cr/seafoodwatch/web/</u> sfw\_factsheet.aspx?gid=83 nly, White Seabass Recipes. <u>www.yummly.com/</u> recipes/white-sea-bass

Catalina Offshore Products.<u>www.youtube.com/watcl</u>

#### Did you know?

Because white seabass is so firm, it adapts well to almost any cooking method. In particular, recipes for true sea bass or grouper can be used for this fish.



Compiled by: K. Shabaz, A. Batnitzky, Univ. of San Diego; T.S. Talley, California Sea Grant under a grant awarded from Collaborative Research Fisheries Research West

# **STEP 1: CLEAN**

#### Tools:

**CULINARY** 

**INFO SHEET** 

- Cutting Board
- Paring Knife

# Method:

 SCALE\* Lay fish on cutting board. With one hand, secure tail and with the other, use a knife to scrape off the scales, moving from the tail towards the head. Rinse with cold running water.



Photo Credit: academiabarilla.com [1]

- \*Depending on the preparation, skin may be left on.
- 2. CUT Beginning towards the tail, make a slice along the belly.
- 3. **REMOVE** Extract and dispose of the innards.
- 4. REMOVE Insert an index finger into the gill and pull strongly to extract completely. Rinse both the inside and outside of the fish under cold running water.
- 5. CUT Make a slice behind the head down to the bone.

**STEP 2: PREPARE** 

- 6. UPPER FILLET From this cut, move the knife parallel to the cutting board in a saw-like motion, remove the skin with as little flesh as possible. Complete by detaching the skinless fillet.
- 7. LOWER FILLET Use same technique on lower portion of fish, leaving behind the bone.
  - 8. TRIM Even out the fillets by slicing off the membrane and portions with blood.
  - 9. DEBONE Using the knife, remove any bones remaining from the back of the fillets.

#### San Diego seafood

tractoscion nobilis

000

0 S

# Entrée | Pan Seared Sea Bass

Inspired by fisherman Zack Roach; The Fish Addiction [2]

#### Ingredients (serves 4):

- Salt and pepper, to taste
- 2-3 tbsp. flour
- 4 sea bass fillets (skin may remain intact)
- Grape seed OR olive oil, to coat pan
- 1 lemon, quartered

#### Method:

- 1. Season fillets with salt and pepper. Lightly dust each side with flour.
- 2. In a skillet over medium-high, heat enough oil to shallowly coat the bottom of the pan.
- 3. Add fillets and cook 3-5 minutes per side, depending on thickness.
- 4. Serve with a squeeze of lemon juice.
- If desired, serve with white rice and favorite vegetable.

TIP: When cooking sea bass, flip turns opaque in color 1/4 of the way up fillet. Fish is done cooking when easily flakes with fork.

#### SERVING SUGGESTIONS

Sea bass is versatile and is best served baked, broiled, fried, sautéed, steamed, smoked or grilled.

#### OTHER RECIPE IDEAS:

Honey glazed white sea bass; sea bass amandine; cioppino; miso-marinated sea bass.



# Entrée | Pan Roasted Sea Bass with Citrus-Heirloom Tomato Vinaigrette

Adapted from brainfoodblog.wordpress.com [4]

#### Ingredients (serves 4): VINAIGRETTE

- 1 c. heirloom tomatoes, chopped
- 1/4 c. red wine vinegar
- 1 tbsp. Italian parsley, chopped
- 1 tsp. fresh thyme, chopped
- 1 1/2 tbsp. lemon rind, grated
- 1 tbsp. fresh lemon juice
- 1/2 tsp. sea salt
- 1/4 tsp. black pepper
- 1/3 c. extra virgin olive oil or coconut oil (melted)

FISH

- 1 lb. sea bass fillets, with skin
  Salt and
- Sali and pepper, to taste
   1 trp. clive cil

University | @San Diego

UC San Diego

1 tsp. olive oil

# Method:

TIP: To prevent curling, score raw fish diagonally two-three times and press with a metal spatula while cooking.


- Combine tomatoes and vinegar in saucepan over medium heat and cook for 3 mins.
- 2. Stir in remaining vinaigrette ingredients.
- 3. Sprinkle fish with salt and pepper.
- Add 1 tsp. oil to a cast iron skillet over medium-high heat. Add fillets, skin-side down, and cook for 2 mins.
- 5. Move skillet to oven and bake at 450° for 5 mins.

40

 Serve fillets skin-side up, topped with sauce.

Photo Credit: brainfoodblog.wordpress.com [4]

Barilla Group. How to Fillet a Sea Bass. Academia Barilla.
 www.academiabarilla.com/italian-recipes/how-to/filleting-bass.aspx
 Roach, Zack. 2013. The Fish Addiction.
 Diva Eats World. Pan Seared Bass W/ Barley-Corn Salsa.
 www.divaeatsworld.com?epage\_id=2146
 H & H Fresh Fish Co. 2012. Cal White Sea Bass.
 httbrainfoodblog.wordpress.com/2012/06/12/cal-white-seabass-with-k



# San Diego seafood profiles

#### Taxonomic description

- Sleek torpedo-shaped body for fast movement.
- Coloration: dark blue on the back, changes from yellow to silver down to the belly.
- Dorsal and anal fins are bright yellow giving the fish its name.
- Difficult to distinguish from other tuna species except for the elongated, sickle-shaped dorsal and anal fins found on large adults [2]
- Can grow to be 1.8 m (6 feet) long and over 180 kg (400 lbs) [1]

#### Distribution

- Highly migratory fish and are found in warm seas all over the world except the Mediterranean [2].
- Can travel across the entire ocean basin. [1]

#### Life history

• Fast growing fish with a somewhat short life span of 6 to 7 years. [1]

- Live 8 yrs, but most are mature enough to reproduce around age 2 or 3 [2].
- Spawn at sea throughout the year in tropical waters, and in spring –summer in cooler waters. [1,2]
- 24° C (75° F) is thought to be the lowest temperature limit for spawning. [2]
- Can produce two to seven million eggs per spawn. [2]

#### Habitat

- Travel in schools of similarly sized fish [??wiki]
- Mostly found in the surface layer (≤100 m or 330 ft) of the open ocean above the thermocline, but capable of diving over 1000 m (3300 ft) [1]
- Typically found in water temperatures between 15° 31° C (59° 88° F). [3]
- Known to make migratory trips to higher latitudes as the temperature of the water increases. [1]
- Gather in areas with high productivity where smaller prey is available.

- Feed opportunistically in open ocean on small fish, squid and invertebrates such as pelagic crabs [2,3]
- Predators include sharks, billfish and large marine mammals.

#### References

[1] FishWatch. 2013. Yellowfin Tuna. National Oceanic and Atmospheric Administration (NOAA) Fish Watch & Seafood Profiles. www.fishwatch.gov/seafood\_profiles/species/ tuna/species\_pages/ pacific\_yellowfin\_tuna.htm
[2] South Atlantic Fishery Management Council. 2013. Yellowfin Tuna. www.safmc.net/ fishidandregs/fishgallery/yellowfintuna/tabid/ 257/default.aspx
[3] Froese, R., Pauly, D., eds. 2008."Thunnus albacares" in FishBase. www.fishbase.org/ summary/SpeciesSummary.php? genusname=Thunnus&speciesname=albacaress
[4] Horst, J. 2013. Yellowfin! Louisiana Fisheries. www.seagrantfish.lsu.edu/resources/ factsheets/yellowfin.htm

#### Did you know?

No other fish can swim as fast or far as tuna; its fins help reduce turbulence and drag as it swims through the water [4].



FISHERY FACT SHEET



# San Diego seafood profiles

#### Seasonal availability

ellowfin tund

• Fishery open year-round, mostly recreational off San Diego in August & September

unnus albacares

#### Managing authority

- Managed federally under the Highly Migratory Species Fisheries Management Plan where NOAA & the Pacific Fishery Management Council establish permit & operational requirements, gear restrictions, & mandatory workshops for fishers [i].
- As a member of the Inter-American Tropical Tuna Commission (IATTC), the U.S. has implemented purse seine fishery closure & catch retainment requirements to limit illegal discarding of undersized tuna [i]
- International Dolphin Conservation Program sets guidelines to reduce bycatch of dolphins & undersized tuna [i]

#### Gear type

• Mostly purse seines, but troll, hook-and-line, & pelagic longlines are also used. Hook and line is used recreationally.

#### Status of the fishery

- NOAA defines population as "abundant" and fishing rate as "sustainable" [i]
- Monterey Bay Aquarium's "Fish Watch" lists hook-and-line tuna as "Best Choice" [ii]
- Most regulations focus on reducing the catch and mortality of non-target species.
- U.S. fishermen responsibly harvest tuna by following strict international and domestic regulations aimed at reducing fishery impacts on other species (e.g., longliners use special hooks and bait that reduce bycatch; fishers train in the safe release of non-target species; vessels are regularly monitored by scientists & managers who reassess management actions as needed [i]

#### Potential ecosystem impacts

- Species is fairly resistant to fishing pressure given early maturing, high fecundity, moderate life span, & wide distribution [iii]
- Troll & hook-and-line have relatively low bycatch [i] whereas purse seines and long lines potentially result in moderate to high bycatch of species associated with yellowfin

schools if actions are not taken to reduce bycatch and mortality rates [i]

 Purse seiners using fish aggregating devices (FADs, manmade floating objects) to attract yellowfin must take precautions to avoid bycatch of juvenile yellowfin & non-target pelagic species.

#### References


[i] FishWatch: 2013. Pacific Yellowfin Tuna. NOAA.
www.fishwatch.gov/seafood\_profiles/species/tuna/
species\_pages/pacific\_yellowfin\_tuna.htm.
[ii] Seafood Watch: 2013. Yellowfin Tuna. Monterey
Bay Aquarium. www.montereybayaquarium.org/cr/
seafoodwatch/web/sfw\_factsheet.aspx?fid=219.
[iii] Roberts, S. 2010. Seafood Watch Yellowfin Tuna
Report. Monterey Bay Aquarium. Monterey Bay
Aquarium. www.montereybayaquarium.org/cr/
cr\_seafoodwatch/content/media/
mba\_seafoodwatch.yellowfintunareport.pdf
[iv] "Highly Migratory Species: Background." Pacific
Fishery Management Council. Pacific Fishery
Management Council. 20 Nov. 2012. Web. 10 Aug.
2013. www.pcouncil.org/highly-migratory-species/
background/

#### Did you know?

Yellowfin tuna, like other tuna species, is highly migratory. It can travel across entire ocean basins and therefore requires cooperative international management to ensure its abundance and sustainability [i].



NUTRITION FACT SHEET



# San Diego seafood profiles

#### **Edible portions**

• Usually sold as rounds, loins, or steaks

#### **Description of meat**

- Mild, meaty flavor; firm texture
- The flesh has a deep red color when raw

#### Culinary uses

- Eaten raw or cooked, but this fish loses its flavor & dries out when well-done [5].
- May be frozen, but tightly wrap in plastic & keep it out of direct contact with ice or water to ensure a longer shelf-life
- Common preparations are to grill or sear the outside leaving the center rare [6].
- Before cooking, season the steaks (this can be as simple as salt & pepper)
- Searing is easy- heat oil in pan over medium-heat, then place & cook the seasoned steak to desired temperature
- Common recipes include seared ahi, ahi burgers, ahi tacos, ahi salads, sesame crusted tuna, ahi tuna steak,

#### Nutritional information

#### Raw (3 oz, 85 g) [1]

Nutrition Facts Serving Size 85 g Amount Per Serving Calories 92 Calories from Fat % Daily Value Total Fat 1g 1% Saturated Fat 0g 1% Trans Fat 13% Cholesterol 38mg Sodium 31mg 1% Total Carbohydrate 0g 0% Dietary Fiber 0g 0% Sugars 0g Protein 20g 1% • Vitamin C Vitamin A Calcium 1% • Iron Percent Daily V calorie diet. You ues are based on a 2,000 daily values may be higher or NutritionData.com

#### **Toxicity report**

 No consumption advisories are listed for troll or pole-caught yellowfin as these methods catch younger tuna with lower mercury levels [3] • Potential for mercury accumulation in larger tuna only (caught by seine or longline). Recommended servings that can safely be eaten per month are 4 or more for adults, 3 for kids 6-12 yr old, 3 for kids 0-5 yr old [4]

#### Seasonal availability

• Fresh in San Diego August-September [2]

#### References

 SELF Nutrition Data: Know What You Eat. 2013. Fish, tuna, fresh, yellowfin, raw.. http://nutritiondata.self.com/ facts/finfish-and-shellfish-products/4150/2.
 California Dept. of Fish & Wildlife. 2013. Marine Sportfish Identification: Tunas & Mackerels.. www.dfg.ca.gov/marine/mspcont1.asp.
 Monterey Bay Aquarium. 2013. "Yellowfin tuna." Seafood Watch. www.montereybayaquarium.org//cr/ Seafood Watch./web/sfw\_factsheet.aspx?fid=212>
 EDF Seafood Selector. 2013. Tuna. Environmental Defense Fund. http://seafood.edf.org/tuna.
 Riches, D.. 2013. Grilling Tuna: Rare or well you need to know the best method for grilling tuna. About.com. http:// bbq.about.com/ad/fishandseafood/a/aa103004a.htm [6] Bauer, E.. 2006. Seared Ahi Tuna. Simply Recipes. http://www.simplyrecipes.com/recipes/seared\_ahi\_tuna/

#### Did you know?

Yellowfin is sold as "light tuna" when canned, is called "ahi" when sold fresh or frozen, and called "maguro" when in sushi [3].



Compiled by: K. Shabaz, A. Batnitzky, Univ. of San Diego; T.S. Talley, California Sea Grant under a grant awarded from Collaborative Research Fisheries Research West

# **STEP 1: CLEAN**

**CULINARY INFO SHEET** 

#### Tools:

 Cutting Board Fillet Knife













#### Method:

Photo Credit: bdoutdoors.com

- CUT Slice downward, just behind the gills, until knife reach the spine. Leaving knife an inch deep, slice towards 1. the tail. Once at tail, slice along the belly up to the gills. Repeat this 360° cut until fillet is sliced just above the spine. At this point, flip to the other side, still leaving fillet intact (Photos 1-3).
- 2. FILLET On both sides, continue the cut immediately above the bone to create two fillets connected right on top of the spine (Photos 4-5).
- 3. SEPARATE Slice beneath each fillet towards the head to disconnect. Flesh above the spine may be used for sushi (Photo 6).
- DEBONE Slicing at an angle, cut out the rib section on each fillet. Δ
- 5. SCALE Remove the skin off of each fillet, only doing a small portion per cut for larger fish (Photo 7).
- 6. TRIM Slice off the concave piece of very dark meat (Photo 8).
- 7. **PORTION** Slice into desired size for cooking.

#### San Diego seafood

<u>unnus albacares</u>

vtin tunc

# Entrée | Tuscan-Style Grilled Tuna Steaks

Adapted from rachelraey.com [2]

#### Ingredients (serves 4):

- 4 (8 oz., 1 inch thick) tuna steaks
- 1 lemon, zested
- 3 (2 tbsp) fresh rosemary, only leaves
- Handful flat leaf parsley
- 3 cloves garlic, crushed
- Salt and pepper, to taste
- Extra virgin olive oil

#### Method:

- 1. Rinse tuna steaks and pat dry.
- 2. On a cutting board, chop lemon zest, rosemary, parsley and garlic together. Once chopped, mix in salt and pepper.
- 3. Drizzle olive oil over both sides of each steak.
- 4. Rub herb and garlic mixture evenly into fish and let stand 10 mins.
- 5. Grill tuna steaks for 4-6 mins on each side (on high heat on indoor electric grill; medium-high heat on outdoor gas grill; 6 inches from hot charcoal).

Yellowfin tuna is best served raw, grilled, pan seared, fried, broiled, or baked.

Sashimi; ceviche; poke; yellowfin burgers; tuna confit; marmitako; grilled over citrus; tuna salad.



Photo Credit: rachaelray.com

# Entrée | Sesame Crusted Tuna with

# Wasabi-Ponzu Sauce

Method:

1. In a bowl, whisk together all

2. Heat oil in a nonstick skillet over

sesame seeds and dredge both

sauce ingredients.

medium-high heat.

3. Sprinkle salt on tuna.

side of tuna in them.

5. Add tuna to pan. Cook 3

minutes or as well done as

6. If desired, garnish with green

onions. Serve with sauce.

preferred. Be cautious of hot

sesame seeds popping from pan.

4. In a shallow dish, combine

Adapted from yummly.com [4]

# Ingredients (serves 4):

SAUCE

- 1 tbsp. green onions, chopped
- 2 tbsp. low sodium soy sauce
- 2 tbsp. orange juice
- 1 tbsp. rice vinegar
- 1tsp. brown sugar
- 1 tsp. lemon rind, grated
  - 2 tsp. lemon juice
- 2 tsp. hone

University | San Diego

- 1 1/4 tsp. prepared wasabi paste
- 1 tsp. fresh peeled ginger, grated
- 2 tsp. vegetable oil
- FISH
  - 4 (6 oz., 3/4 inch thick) tuna steaks
  - 1/4 tsp. salt
  - 3 tbsp. sesame seeds\*
  - 2 tbsp. black sesame seeds\* (Optional) green onions, sliced



oors.com/article/how-to-fillet-tuna/ [2] Ray, Rachael. 2007. Tuscan-Style Grilled Tuna Steaks. Rachael Ray. www.rachaelray.com/recipe.php?recipe\_id=275 Tuna-With-Wasabi\_ponzu-Sauce-My-Recipes 44

Compiled by: A. Utter & T.S. Talley, California Sea Grant; A. Batnitzky, Univ. of San Diego under a grant awarded from Collaborative Research Fisheries Research West

UC San Diego

#### **STEP 2: PREPARE** TIP: Avoid overcooking tuna given that it hardens as it cooks. Take it off heat when the center is still red/pink.